CARE AND MAINTENANCE

Leather surfaces on Safavieh Furniture should be dusted regularly with a dry or slightly damp soft cloth. Avoid using saddle soap or other cleaners. Leather desks and tabletops have a lacquer coating, therefore they can be lightly waxed. Suede surfaces should only be cleaned with a dry, stiff brush. Exposure to liquid spills should be avoided since suede cannot be washed or cleaned like leather. 100% Safavieh Bicast Leather.

NOTICE

- * Please make sure that you have all parts indicated before you begin assembly of this item
- * This item should be assembled on a soft surface to prevent scratching the finish during assembly
- * This item may require periodic tightening

Part List and Hardware List

PIECE	DESCRIPTION	PICTURE	QUANTITY
А	SCREW	Į	4X
В	GASLIFT		1X
С	SUPPORT		1X
D	BASE	\langle	1X
Е	SEAT		1X
F	ALLEN KEY		1X
G	RING		1X



Model# FOX7519

Product Dimensions:15.4" W x 18.5" D x 34.7-40.8" H



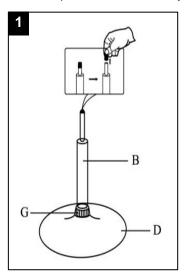
PREPARATION

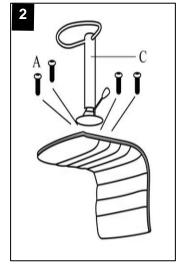
Before beginning assembly of product, make sure all parts are present. Compare parts with package contents list and hardware contents list.

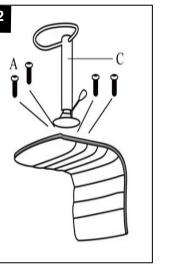
If any part is missing or damaged, do not attempt to assemble the product.

Estimated Assembly Time: 10 minutes.

Tools Required for Assembly (included): Allen Key

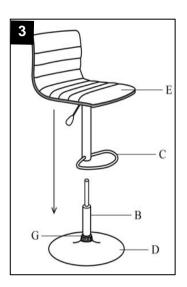




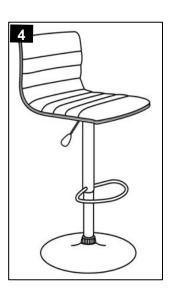


Step 1 Before beginning of assemble, pls take off the gaslift Attach the support(C) cup, then put the gaslift(B) and ring (G) in the top of base(D)

Step 2 with four screws (A) in the seat(E)



Step 3 Put the seat(E) with support(C) in the gaslift (D)



Step 4 Finished the whole assemble