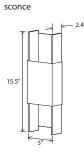




The Ansa is a simple form that has been detailed and executed without compromise. The robust metal collar broadly trains the light while the light diffusing blades closely attenuate the wash pattern on the wall, yielding a simple and sophisticated feel.

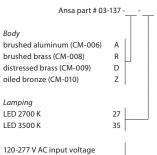
Nick Sheridan Designer Ansa



Dimensions: 15.5" x 5" x 2.4" Materials: metal, polymer Product weight: 3 lbs Light source: integrated LED Light output: 1130 Lumens (source) Light color: 2700 K or 3500 K Color accuracy: 90+ CRI Power usage: 13 W Dimmable (see driver below) Specifications subject to change



MATERIAL & FINISH OPTIONS



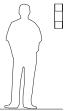
P1

0-10V dimming TRIAC and ELV dimming at 120 V AC only

Includes frosted polymer (CM-024)

J-box centered behind fixture





▲ WARNING. California Proposition 65 Warning for California Consumers. This product can expose you to chemicals including wood dust and lead which are known to the State of California to cause cancer or birth defects or other reproductive harm. For more information go to www.P65Warnings.ca.gov