

# F036S-R



# **BASE CABINET DIMENSIONS**

36" W x 21.5" D x 34.5" H

# **FEATURES**

- Solid wood frame & plywood panels
- Dovetail drawers and joints
- Soft closing doors & drawers

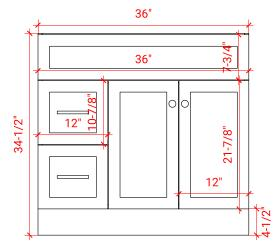
# HARDWARE FINISHES



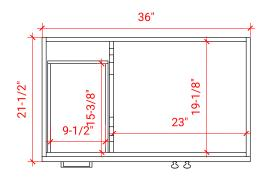
# **AVAILABLE COLORS**



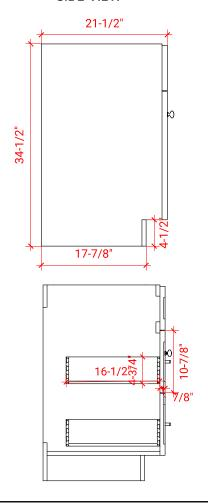
### **FRONT VIEW**



# **PLAN VIEW**



### SIDE VIEW





# **OVERALL DIMENSIONS**

37" W x 22" D x 1.5" H

# **COUNTERTOP OPTIONS**





Carrara Marble

White Quartz CW-037S-R-REC-CT WQ-037S-R-REC-CT

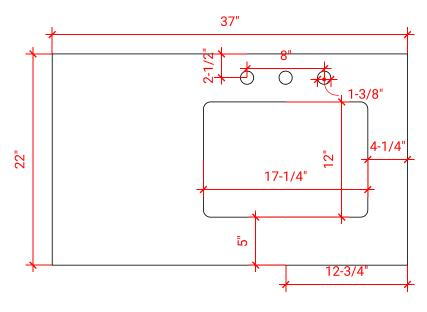
# **FEATURES**

- Solid countertop with mitered edges & seams
- Undermount white rectangular sink
- Pre-drilled for 8" widespread faucet

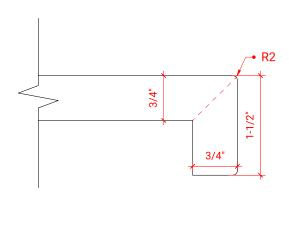
### **INCLUDED**

- Countertop
- Matching Backsplash
- Rectangle Sink

# **COUNTERTOP PLAN VIEW**



### **EDGE SIDE VIEW**



# THREE DIMENSIONAL COUNTERTOP VIEW

