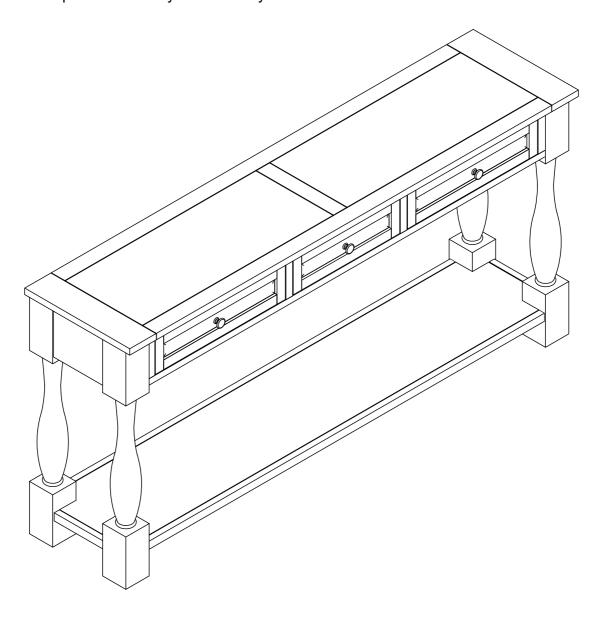
ITEM NO. WF 314993 CONSOLE TABLE

Thank you for purchasing this quality product. Be sure to check all packing materials carefully for small parts, which may have come loose inside the carton during shipment. Identify and count all items and compare with the PARTS LIST and/or HARDWARE LIST shown below.

Caution: Please read the instructions thoroughly before assembly.

- 1.We recommend that you assemble this product with the assistance of another person; this will make the assembly easier, and will help eliminate damage to the product or injury to persons during assembly.
- 2.Please do not over tighten screws or bolts until the assembly is completed.
- 3.Please put all parts on a non-abrasive floor before assembly, and follow the assembly steps to assemble your newly purchased product correctly and effcently.



MADE IN VIETNAM

PAGE: 1 OF 4

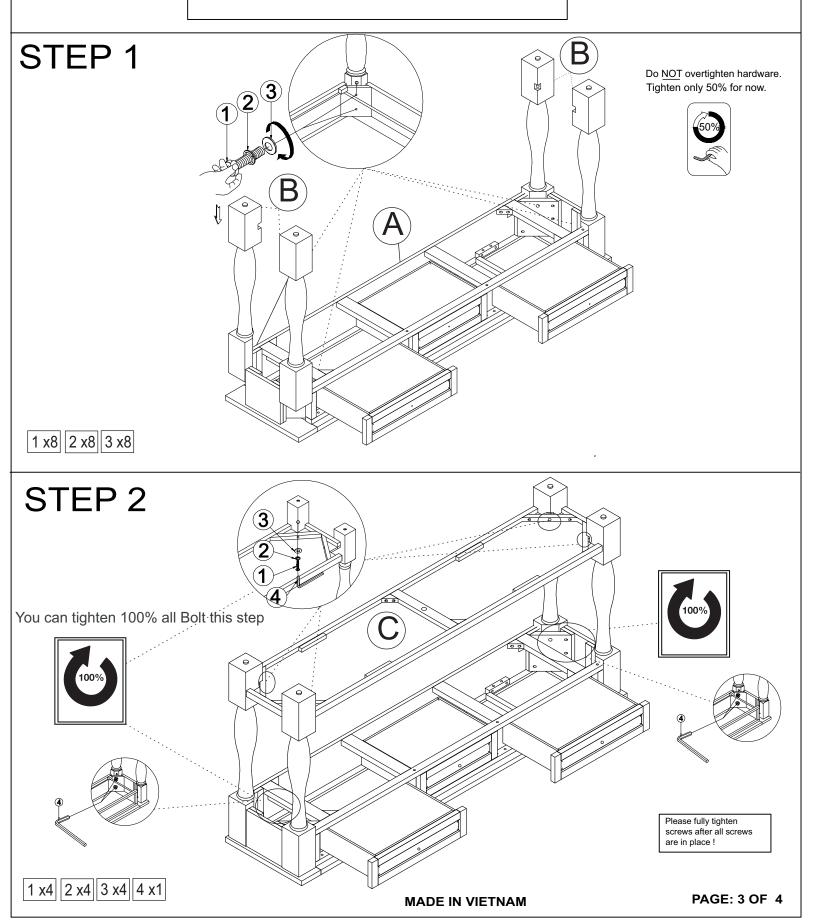
ITEM NO. WF 314933 CONSOLE TABLE

	PART LISTS				HARDWARE LIST			
NO	DESCRIPTION	SKETCH	Q'TY	NO	DESCRIPTION	SKETCH	Q'TY	
A	Table Frame		1 PC	1	Bolt 5/16" x 50mm		12 PCS	
				2	Spring Wasger 5/16"		12 PCS	
B	Legs		4PCS	3	Washer 5/16"		12 PCS	
				4	Allen Key L=110		1 PC	
<u>C</u>	Shelf		1 PC			7		
D	Support Leg	\(\)	1PC			B		
						\		
			A	C				

MADE IN VIETNAM

PAGE: 2 OF 4

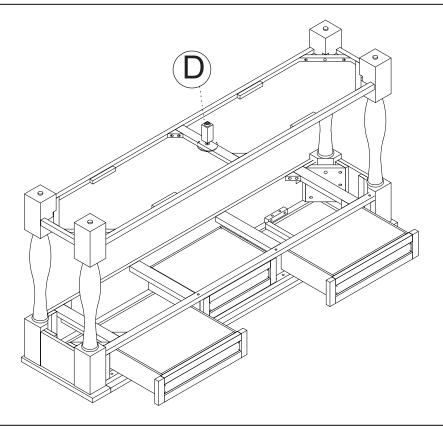
ITEM NO. WF 314993 CONSOLE TABLE

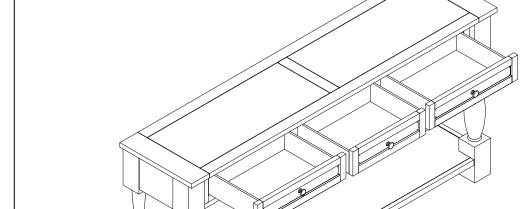


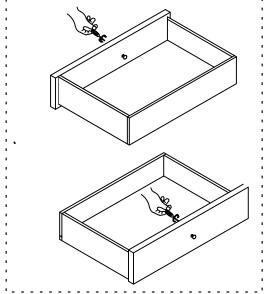
ITEM NO. WF 314993 CONSOLE TABLE

STEP 3

STEP 4







MADE IN VIETNAM

Remove the Handle in side drawer and mount out side when in use (on 3 Drawers)

PAGE: 4 OF 4