Job Type:_



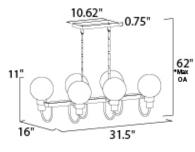




PRODUCT DESCRIPTION

'max overall height

This classic Mid Century Modern design features a frame finished in a combination of Bronze and Satin Brass. The arms terminate at rings that support Clear heavy blown glass shades which were prevalent in this era.



DIMENSION MAX OAH

CANOPY HANGING WEIGHT LAMPING INPUT VOLTAGE BULB

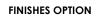
DIMMABLE

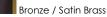
MEASUREMENTS

: 31.5" L x 16" W x 11" H : 62" OAH

: 10.62" W x 0.75" H : 5.36 lb

:120V : 6 x 60W Incandescent E12 Candelabra , 360W Total BULB INCLUDED : (Not Included) : Yes





GLASS Clear CL

MATERIAL Steel, Glass

RATINGS cULus Dry Location



ADDITIONAL ADJUSTABLE SLOPE: 120 **OPERATING TEMPERATURE:** -20°C (-4°F), 40°C (104°F)

Always consult a qualified electrician before installing any lighting product.



WESTERN DISTRIBUTION CENTER (HEADQUARTER) 253 NORTH VINELAND AVE I CITY OF INDUSTRY, CA 91746

EASTERN DISTRIBUTION CENTER 4200 SHIRLEY DR. I ATLANTA, GA 30336

P. 626.956.4200 | F. 626.956.4225 | maximlighting.com