



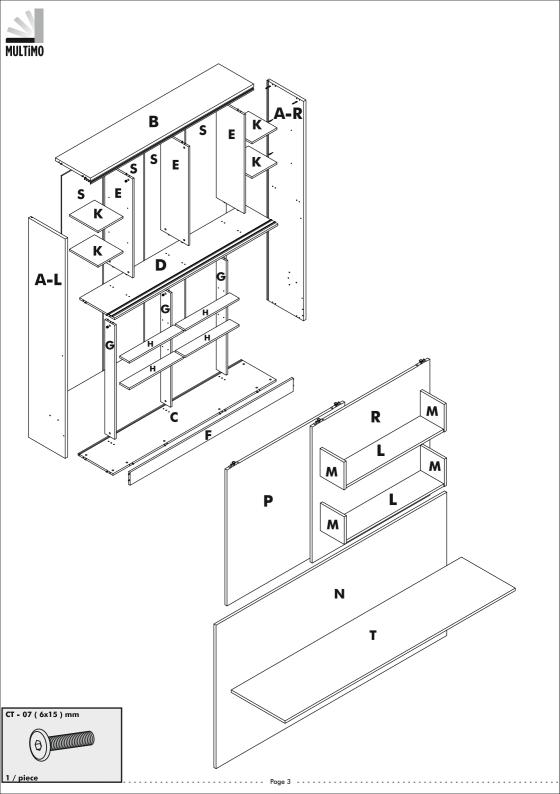
Track Title		(inch)			(mm)			
Track Title	Piece	Thickness	Length	Width	Piece	Thick	Height	Most
Α		1,18	89,76	17,32	2	30	2280	440
В		1,18	77,01	16,54	1	30	1956	420
С		0,71	77,01	16,54	1	18	1956	420
D		0,71	77,01	16,54	1	18	1956	420
E		0,71	40,47	13,15	3	18	1028	334
F		0,71	77,01	5,31	1	18	1956	135
G		0,71	46,69	4,72	3	18	1186	120
н		0,71	25,59	4,65	4	18	650	118
К		0,71	11,81	12,99	4	18	300	330
L		0,71	32,28	7,68	2	18	820	195
М		0,71	7,87	7,87	4	18	200	200
N		0,71	75,98	40,94	1	18	1930	1040
Р		0,71	38,82	38,78	1	18	986	985
R		0,71	38,82	38,78	1	18	986	985
s		0,31	89,41	19,37	4	8	2271	492
Т		0,71	75,75	17,72	1	18	1924	450

Page

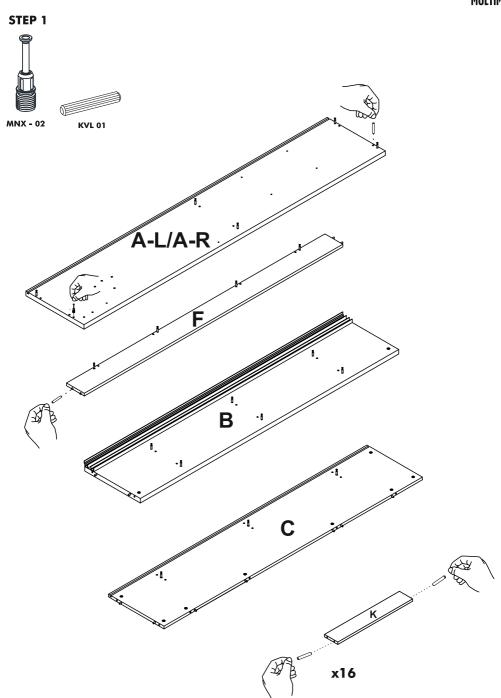
### **Accessories List**



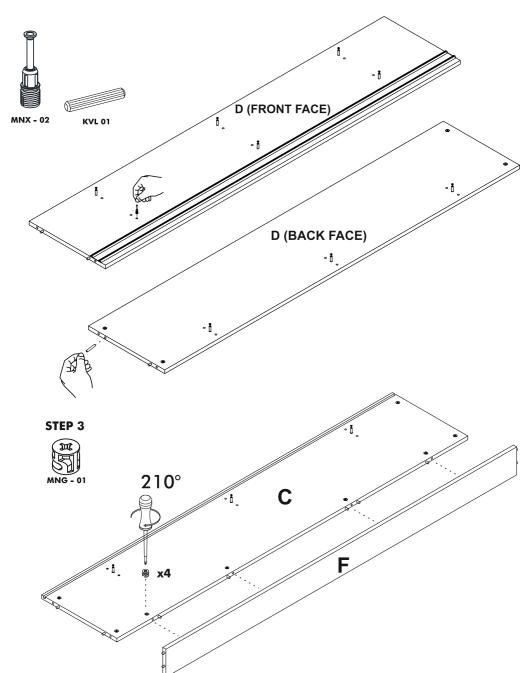
			PIULIII
MNX 02	MNG - 01	VTB - 01 (4,8x16) mm	VD - 01(6X70) mm
		<b>E</b>	(X)-20100000000000000000000000000000000000
42 / piece	42 / piece	12 / piece	3 / piece
VD - 02 (3,5x25) mm	CT - 01 ( 6x40 ) mm	PL - 02 (8x22x2) mm	DSE - 01 (40x90x32) mm
	0	0	
24 / piece	6 / piece	3 / piece	3 / piece
DD - 01 (R12)	MKZ - 02	VD - 03 ( 3,5x18 ) mm	OT-054
3 / piece	2 / piece 350N	8 / piece	2/ piece
STP - 01	BO - 01	PL - 01 (6x19x2) mm	AF - 01
4 / piece	2 / piece VDA - 01 ( 6,5x50 ) mm	4 / piece PM - 01	4 / piece CT - 02 ( 6x30 ) mm
		16 / piece	
4 / piece ° SC - 32	6 / piece KLT 01	KLF 01 (fabric cover)	2 / piece TAP - 01
2/ piece	1 / piece	1 / piece	42 / piece
IM - 01 (6x30) mm	KOR 01	SN - 01 ( M6 )	H 01
4 / piece	1 / piece 💆	4 / piece	3 / piece
SG - 01	KP - 01 ( 224 ) mm	AL - 02	AL - 01
2 / piece	1 / piece	5	4
VKP - 01 (22) mm	KVL 01	KLT 01	0 0 0 1 / riose
2 / piece	64 / piece	1 / piece	1 / piece

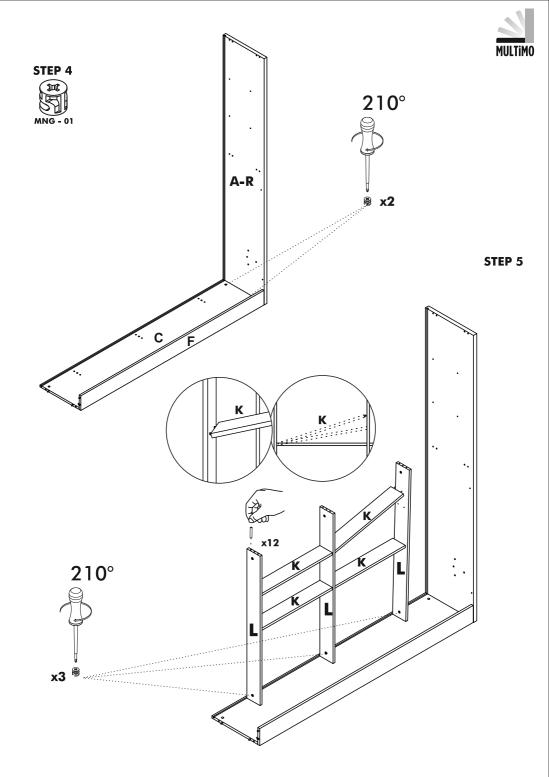


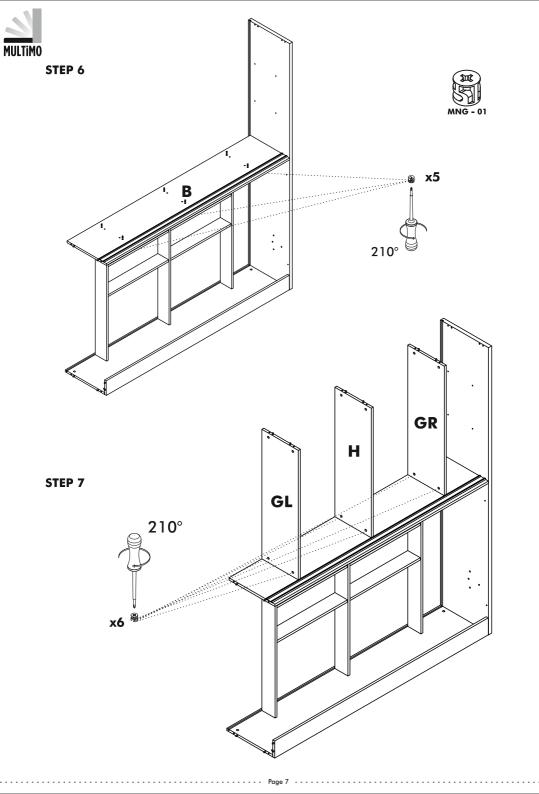




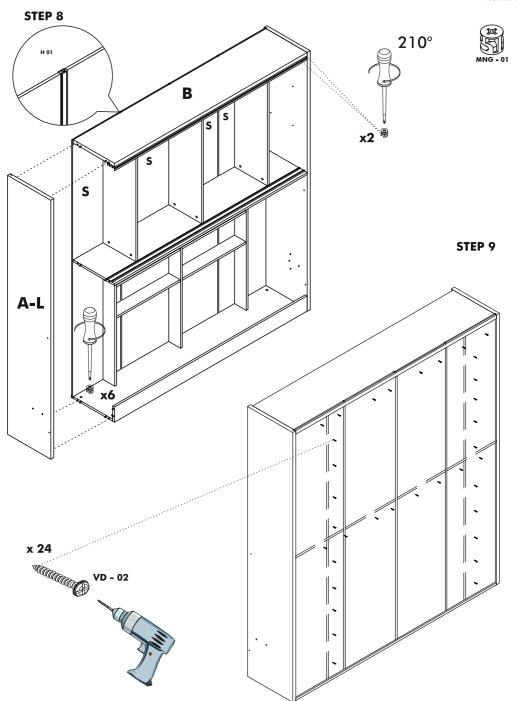


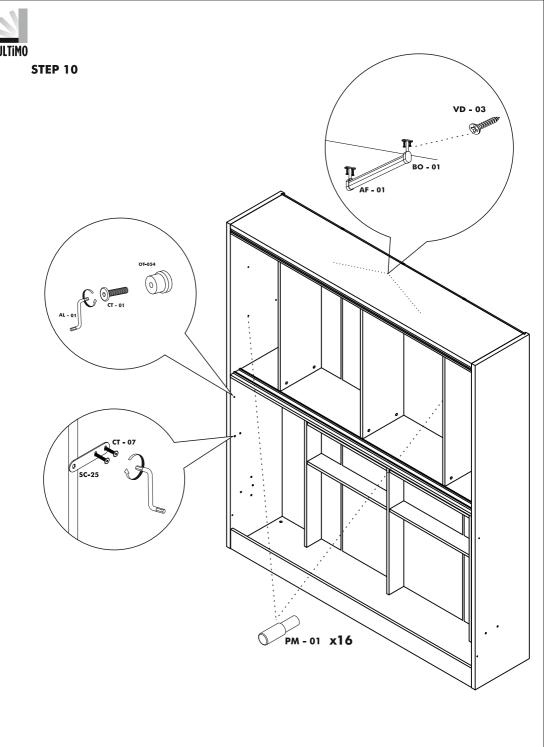


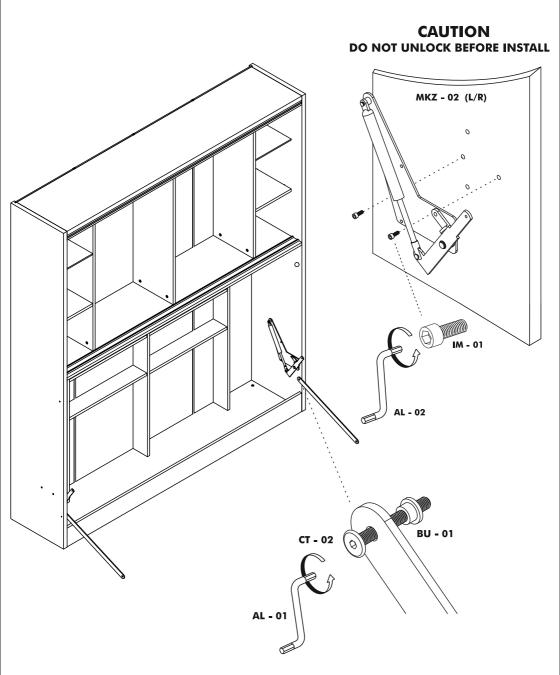


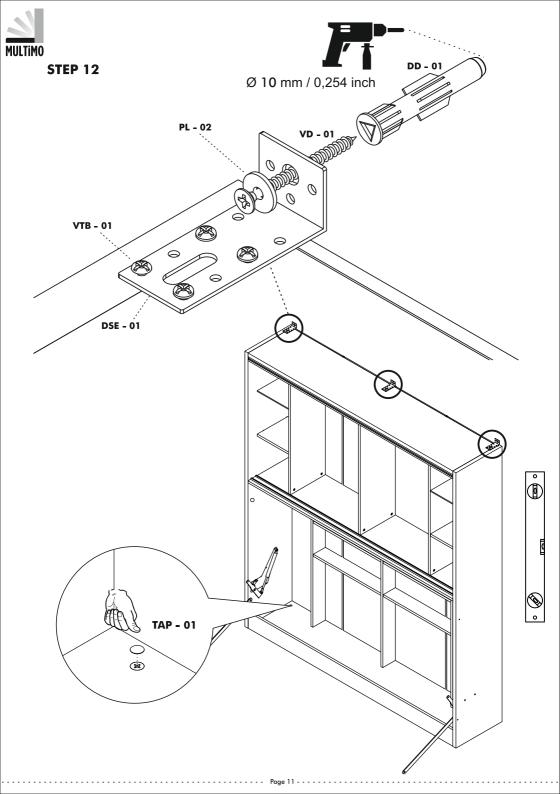


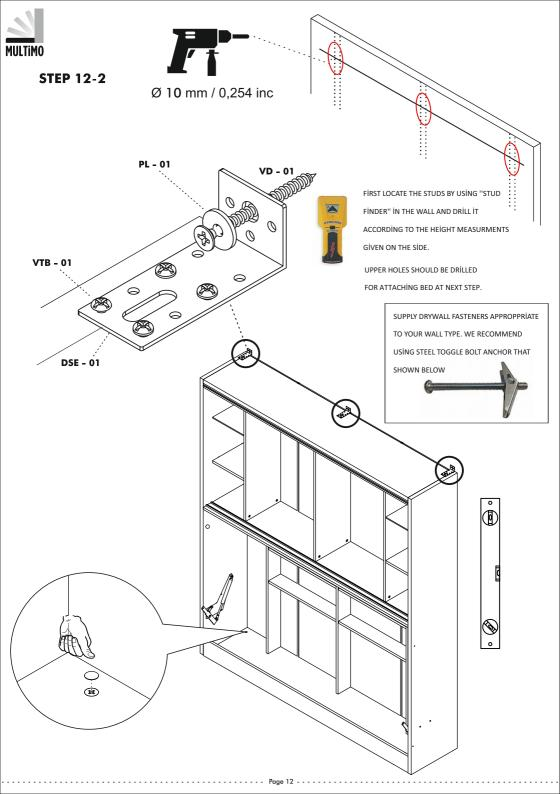




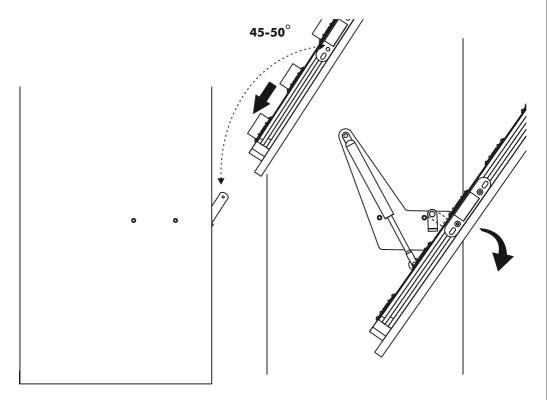


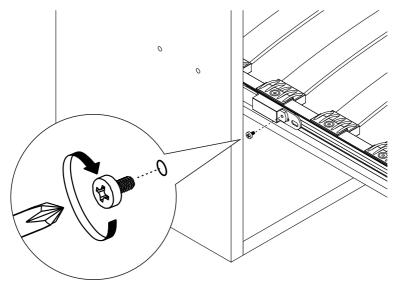


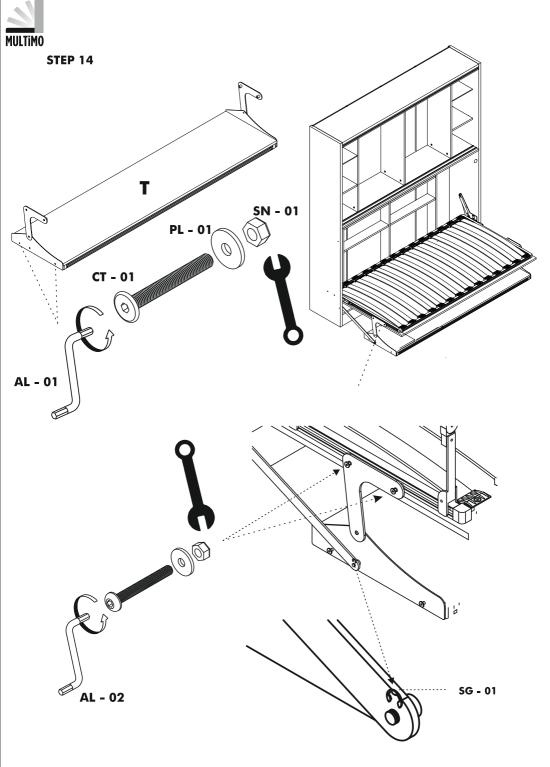






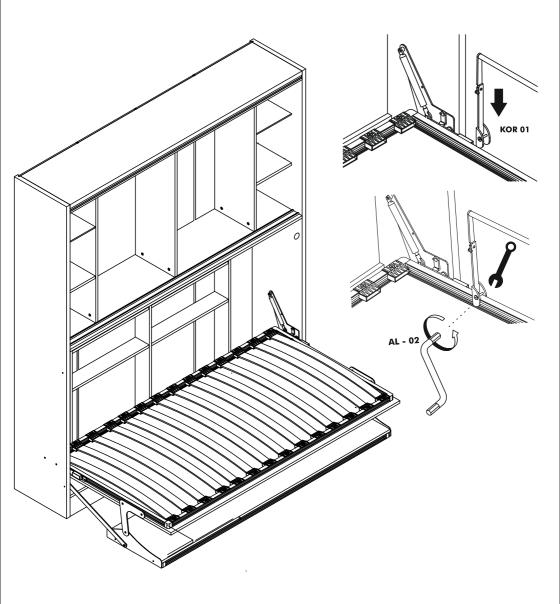






Page 14 -

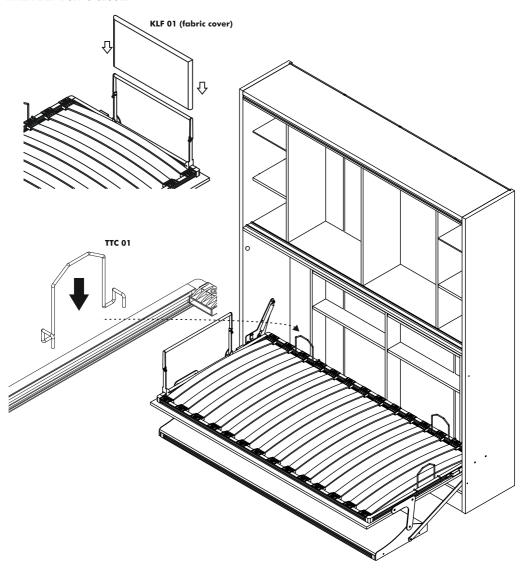




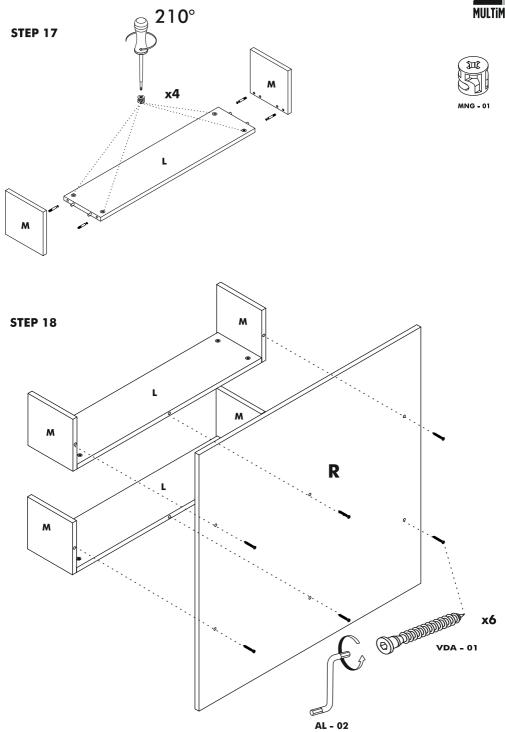


### **CAUTION!**

BE SURE THE HEADBOARD IS IN CLOSED POSITION WHEN BED BOX IS CLOSED

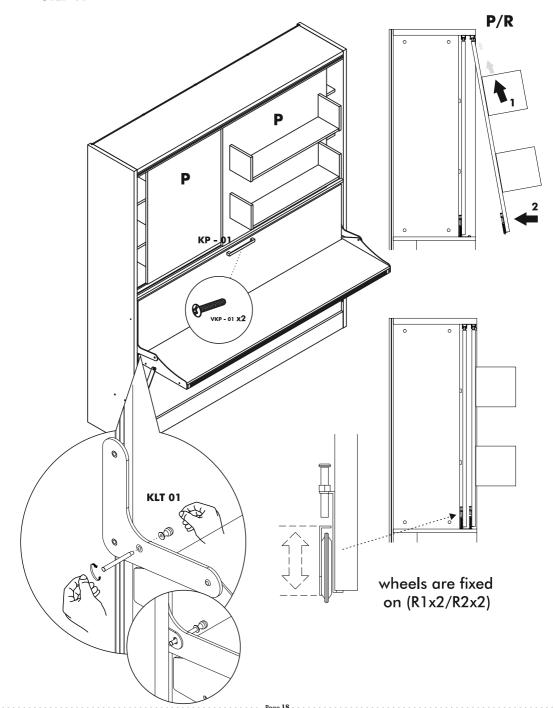






Page 17







#### ATTENTION / HOW TO / READ ME / OWNER'S GUIDE

- 1. When mounting on a regular drywall, furniture must be fastened to wood or metal studs. Solid walls made of brick, concrete or similar strong material are also acceptable. Do not mount furniture to paper-mache or sheetrock like material without properly affixing to stud.
- 2. For safety and product longevity you must periodically inspect the mounting and mechanical connections for integrity and tightness. Confirm hardware remains properly affixed and connections snug.
- 3. Wall Bed mattress thickness may not exceed 8 inch. Take care to remove pillows and excess blankets before closing. Doing so keeps mechanism free of obstruction and unnecessary stress.
- 4. Do not lean or rest heavy objects on side or top of furniture. This may cause balance issues and compromise the integrity of your mounting connections.
- 5. Please use the furniture's beds, desks and shelving as intended. Not designed to be sat, stood, leaned, jumped (etc) on. Improper use may cause personal injury and damage to property.
- 6. With seasonal humidity change you must inspect interior and exterior of furniture.
- 7. Single, Twin, Twin XL beds accommodate the weight of one person. Improperly sleeping more than one person risks injury to person and damage to property.
- 8. Before any un-mounting or disassembly please contact Multimo for technical support and instruction. Failure to properly detach risks injury to person and damage to property.
- 9. For Bunk Beds:
- a. Always use provided ladder when accessing top bunk.
- b. Be slow, careful and aware of surroundings when opening top bunk.
- c. Do not horseplay. Beds are to be slept on only.
- d. Some have legs that fully extend when open- be aware of where the leg is and will be.



www.multimobeds.com