

#### T031S



# BASE CABINET DIMENSIONS

30" W x 21.5" D x 34.5" H

## **FEATURES**

- Solid wood frame & plywood panels
- Dovetail drawers and joints
- Soft closing doors & drawers

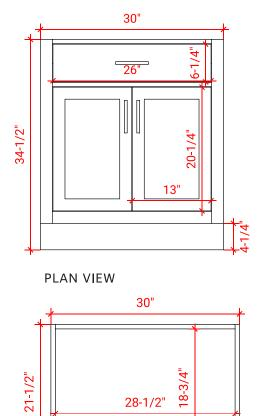
## HARDWARE FINISHES



#### **AVAILABLE COLORS**

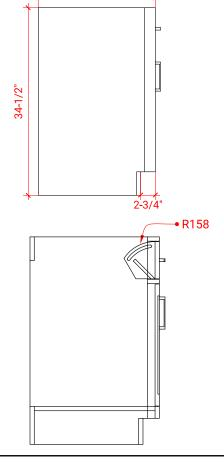


#### FRONT VIEW



#### SIDE VIEW

21-1/2"







#### **OVERALL DIMENSIONS**

30.5" W x 22" D x 1.5" H

#### **COUNTERTOP OPTIONS**

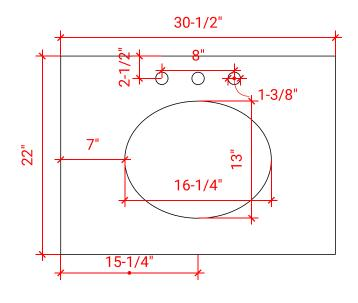






White Quartz WQ-031S-OVL-CT

# COUNTERTOP PLAN VIEW



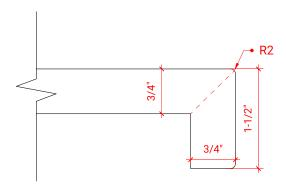
#### **FEATURES**

- Solid countertop with mitered edges & seams
- Undermount white oval sink
- Pre-drilled for 8" widespread faucet

#### **INCLUDED**

- Countertop
- Matching Backsplash
- Oval Sink

#### **EDGE SIDE VIEW**



## THREE DIMENSIONAL COUNTERTOP VIEW

