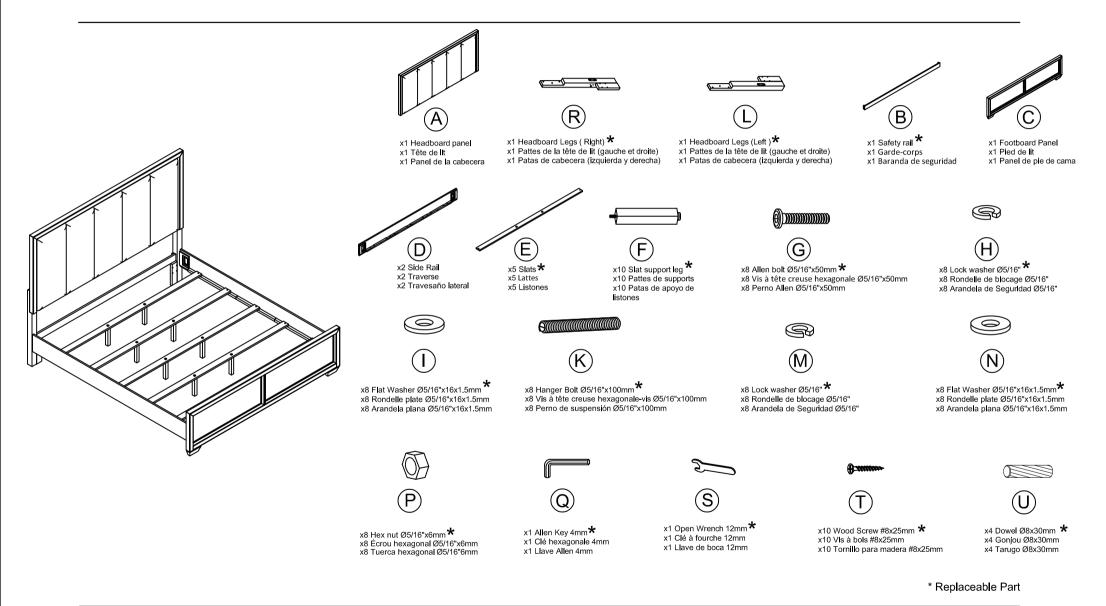


## PARTS LIST / LISTE DES PIÈCES / LISTA DE PIEZAS ITEM NO. / ARTICLE NO. / ARTICULO NO : S714-272/273/400

DESCRIPTION / DESCRIPCIÓN : 6/6-6/0 Upholstered Bed HB - Tête de très grand lit standard et californien capitonnée - Cabecera de cama tapizada de 6/6-6/0

6/6-6/0 Panel Footboard w/Slats - Pied de très grand lit standard et californien en panneau avec banc de lit - Pie de cama estilo panel con listones de 6/6-6/0

5/0 & 6/6 Set of Side Rails - Traverses de grand lit et très grand lit - Juego de travesaños laterales de cama de 5/0 y 6/6



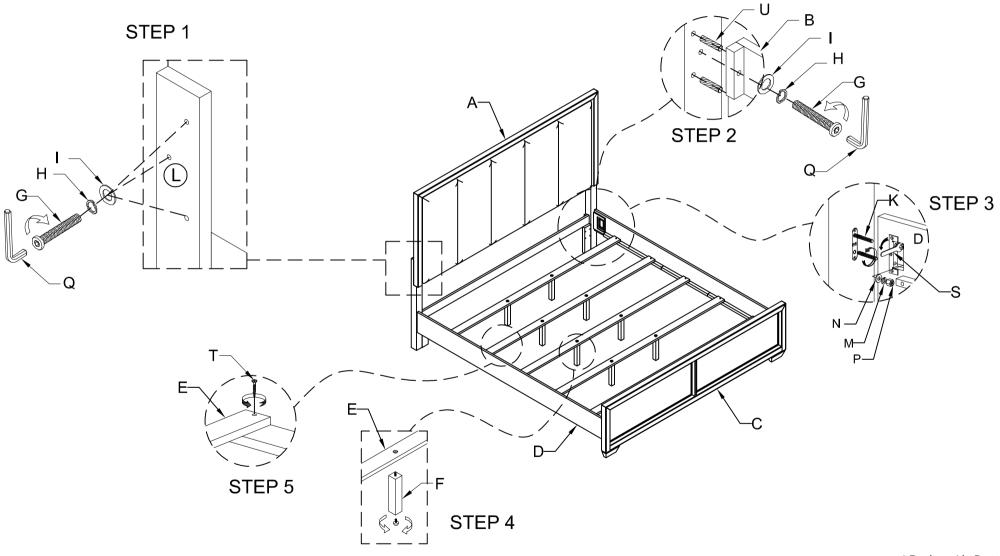


## ASSEMBLY INSTRUCTION / NOTICE DE MONTAGE/ INSTRUCCIONES DE MONTAJE

ITEM NO. / ARTICLE NO. / ARTICULO NO : S714-272/273/400

DESCRIPTION / DESCRIPCIÓN : 6/6-6/0 Upholstered Bed HB - Tête de très grand lit standard et californien capitonnée - Cabecera de cama tapizada de 6/6-6/0 6/6-6/0 Panel Footboard w/Slats - Pied de très grand lit standard et californien en panneau avec banc de lit - Pie de cama estilo panel con listones de 6/6-6/0

5/0 & 6/6 Set of Side Rails - Traverses de grand lit et très grand lit - Juego de travesaños laterales de cama de 5/0 y 6/6

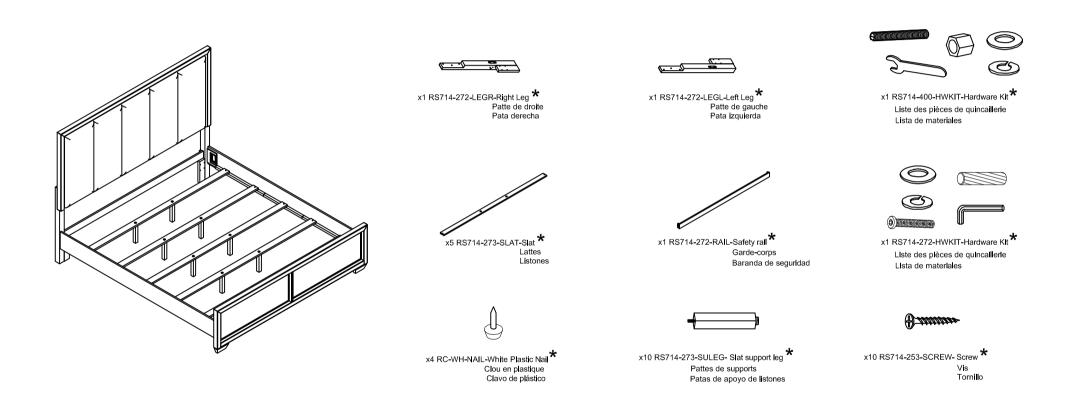


\* Replaceable Part



## REPLACEABLE PART/ PARTIE REMPLACABLE/ PARTE REEMPLAZABLE ITEM NO. / ARTICLE NO. / ARTICULO NO : S714-272/273/400 DESCRIPTION / DESCRIPCIÓN : 6/6-6/0 Upholstered Bed HB - Tête de très grand lit standard et californien capitonnée - Cabecera de cama tapizada de 6/6-6/0 6/6-6/0 Panel Footboard w/Slats - Pied de très grand lit standard et californien en panneau avec banc de lit - Pie de cama estilo panel con listones de 6/6-6/0

5/0 & 6/6 Set of Side Rails - Traverses de grand lit et très grand lit - Juego de travesaños laterales de cama de 5/0 y 6/6



#### \* Replaceable Part

# **Protect Your Wood or Laminate Flooring**

\*This statement applies to any floor without carpet.

If not careful, all furniture including upholstery and case pieces can scratch, scuff and even gouge floors. The recommendation is to have felt, rubber pads or area rugs under furniture on flooring without carpet.

# Moving your furniture

Pushing and dragging furniture over floors without carpet can lead to scratches and scuffs. Have someone help when moving the larger pieces of furniture by lifting, try using a dolly or moving pads.

# Felt and rubber pads

Applying furniture pads to the feet of furniture helps cushion contact points. Furniture pads can be found at local hardware stores. Felt pads slide easily across the floor, making them ideal for dining chairs and other pieces that move with use. Rubber pads will help furniture stay in place and are perfect for larger pieces, like sofas and loveseats.

# Area rugs and rug pads

Using an area rug under furniture is another way to protect your floor from scratches and scuff marks. A rug pad under the area rug will provide extra cushion and added protection.