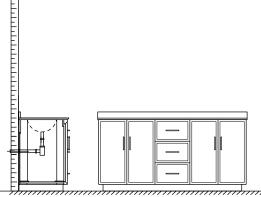
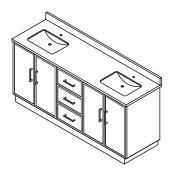
WYNDHAM Collection



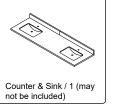
- Prior to installation please check received items against the "Packing List".
 Please report any missing items to your retailer immediately.
- Protect all surfaces from sharp objects, high heat sources, direct prolonged sunlight and chemical hazards.
- Professional installation recommended.
- Backsplash comes in two pieces.
- Please install on a level surface. If minor door and drawer alignment is required, please follow the easy directions on the next page.



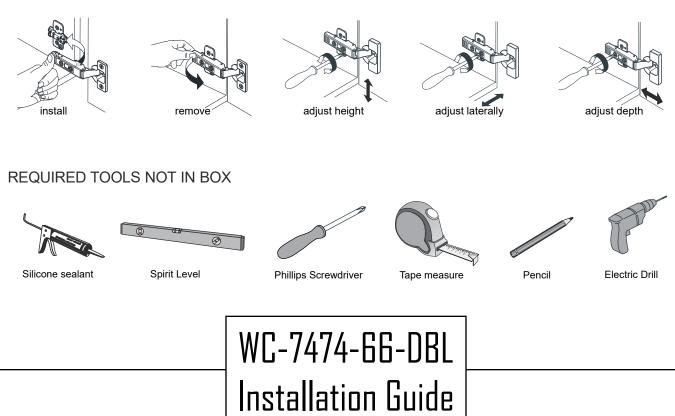
PACKING LIST

(Not all components may be included, depending upon your purchase)



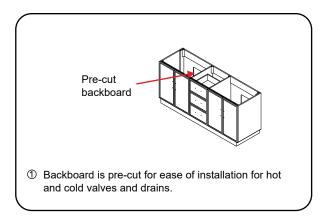


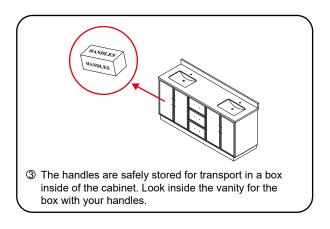
HOW TO ADJUST HINGES (if required)

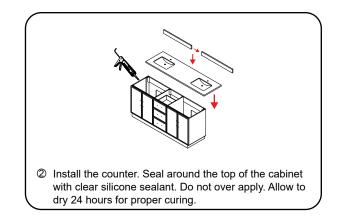


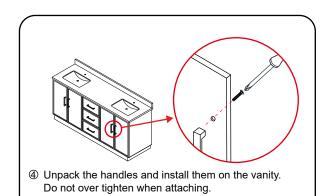
WYNDHAM Collection

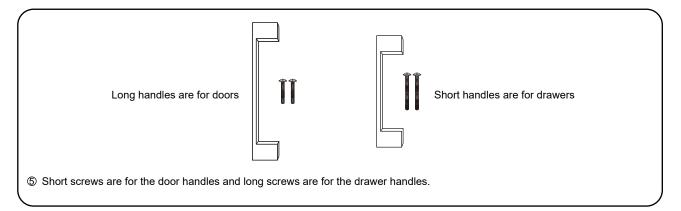
INSTALLATION INSTRUCTIONS







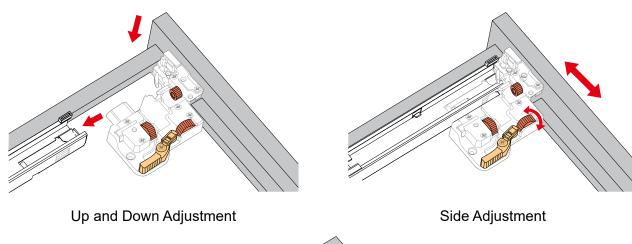


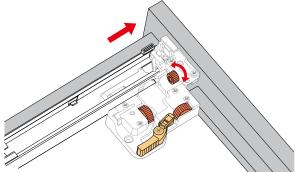


WC-7474-66-DBL Installation Guide



HOW TO ADJUST DRAWER SLIDES (if required)





Depth Adjustment

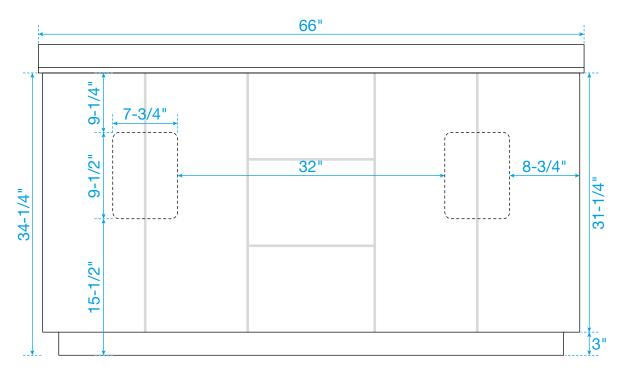


Scan the QR code with your phone to watch detailed video instructions or visit www.wyndhamcollection.com/3dslides

WC-7474-66-DBL Installation Guide

WYNDHAM Collection

Backboard Cutouts



*Note: All measurements are $\pm 1/4$ ".

WC-7474-66-DBL Installation Guide