CASTLE GLO

SEEDDESIGN

www.SeedDesignUSA.com





Staying steadfast with Seed Designs "Castle series" signature concrete finish, the Castle GLO pendant and table lamp is the newest addition to the ever-so popular Castle collection. The silky smooth texture of the glass sphere paired with the organic nature of the concrete act in concert with one another, demonstrating a minimalist yet bold statement. With a fluid silhouette the table lamp version is available in one size, and utilizes an On/Off Switch located on the Textile Cord, while the pendant version is available in two sizes permitting the user an opportunity to mix & match.

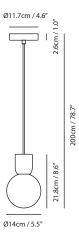
Rustic yet in-trend, from a modern farmhouses to urban studios, the Castle GLO integrates seamlessly into various interior environments. Perfectly curated and impeccably crafted, allow the GLO to simply glow all day long with a cool effortless vibe.

By Dou, Ye Cin 都業勤





concrete gray + matt opal







Bracket A32 <u>11.4cm/4.5"</u>

4cm / 0.9"

CASTLE GLO Pendant M

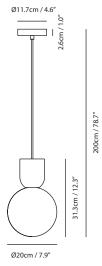
Model SG-140CP


Material concrete, mouth-blown glass

Light Source G9 1 x 5W LED 2700K CRI90

Weight 1.2kg / 2.6lb

Color
Concrete gray + matt opal





Bracket A32 11.4cm / 4.5"



CASTLE GLO Pendant L

Model SG-200CP

Material concrete, mouth-blown glass

Light Source G9 1 x 5W LED 2700K CRI90

Weight 2.2kg / 4.8lb

Color
Concrete gray + matt opal

© 2022 SEED LIGHTING DESIGN CO., LTD

CASTLE GLO

SEEDDESIGN

www.SeedDesignUSA.com





Staying steadfast with Seed Designs "Castle series" signature concrete finish, the Castle GLO pendant and table lamp is the newest addition to the ever-so popular Castle collection. The silky smooth texture of the glass sphere paired with the organic nature of the concrete act in concert with one another, demonstrating a minimalist yet bold statement. With a fluid silhouette the table lamp version is available in one size, and utilizes an On/Off Switch located on the Textile Cord, while the pendant version is available in two sizes permitting the user an opportunity to mix & match.

Rustic yet in-trend, from a modern farmhouses to urban studios, the Castle GLO integrates seamlessly into various interior environments. Perfectly curated and impeccably crafted, allow the GLO to simply glow all day long with a cool effortless vibe.

By Dou, Ye Cin 都業勤





concrete gray + matt opal

31.3cm / 12.3"



Ø10cm / 3.9"

CASTLE GLO Table

Model SG-200DC

Material concrete, mouth-blown glass

Light Source G9 1 x 5W LED 2700K CRI90

Feature In-line on / off switch

Weight 2.0kg / 4.4lb

Cord 200cm / 78.7"

Color
Concrete gray + matt opal

© 2022 SEED LIGHTING DESIGN CO., LTD