## **CARE AND MAINTENANCE**

Leather surfaces on Safavieh Furniture should be dusted regularly with a dry or slightly damp soft cloth. Avoid using saddle soap or other cleaners. Leather desks and tabletops have a lacquer coating, therefore they can be lightly waxed. Suede surfaces should only be cleaned with a dry, stiff brush. Exposure to liquid spills should be avoided since suede cannot be washed or cleaned like leather. 100% Safavieh Bicast Leather.

## **NOTICE**

- \* Please make sure that you have all parts indicated before you begin assembly of this item
- \* This item should be assembled on a soft surface to prevent scratching the finish during assembly
- \* This item may require periodic tightening

## **Part List and Hardware List**

PIECE	DESCRIPTION	PICTURE	QUANTITY
А	FIVE-STAR BASE		1X
В	WHEEL		5X
С	GASLIFT		1X
D	PALLET		1X
E	SEAT		1X
F	SCREW	₩6*14	4X



Model# OCH7501

Product Dimensions:21.5" W x 25.5" D x 32.2-35.5" H

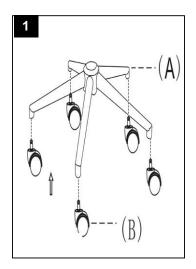


## **PREPARATION**

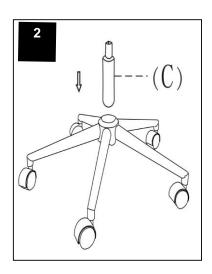
Before beginning assembly of product, make sure all parts are present. Compare parts with package contents list and

hardware contents list.

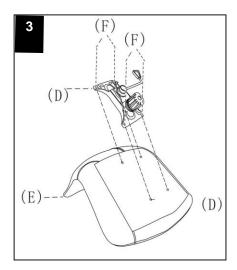
If any part is missing or damaged, do not attempt to assemble the product. Estimated Assembly Time: 10 minutes.



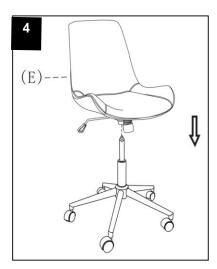
Step 1 Put the wheels(B) into the Five-star base(A) as the attached picture



Step 2 Pls notice to take off the gaslift first, then put the gaslift(C) into the Five-star base(A)



Step 3 Pallet(D) into the Seat(E)



Step 4 Put the Screw(F) to assemble the Put the seat(E) with Pallet(F) in the gaslift(C) and Five-star base(A) Then finish all the steps