

# H060S



#### **BASE CABINET DIMENSIONS**

60" W x 21.5" D x 33.5" H

### **FEATURES**

- Solid wood frame with engineered wood panels
- Dovetail drawers and joints
- Soft closing doors & drawers

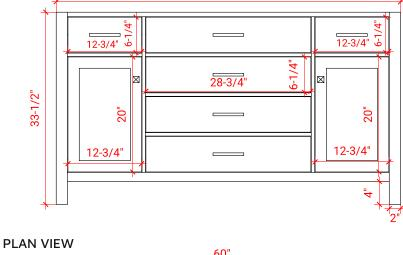
### HARDWARE FINISHES



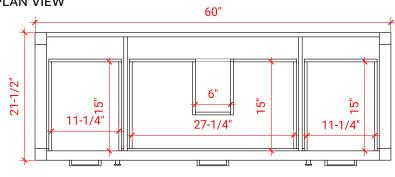
### **AVAILABLE COLORS**



#### FRONT VIEW

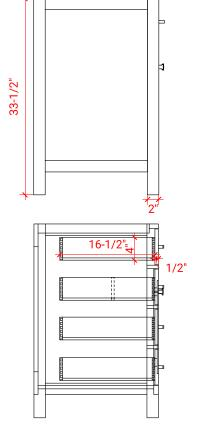


60"



#### SIDE VIEW

21-1/2"





### **OVERALL DIMENSIONS**

61" W x 22" D x 0.75" H

# **COUNTERTOP OPTIONS**



Carrara Marble CW2-061S-OVL-CT

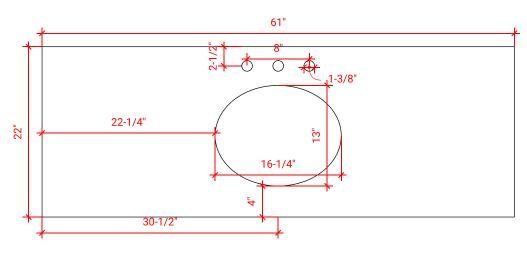
### **FEATURES**

- Solid countertop with mitered edges & seams
- Undermount white oval sink
- Pre-drilled for 8" widespread faucet

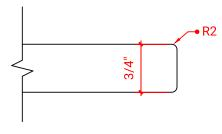
#### **INCLUDED**

- Countertop
- Matching Backsplash
- Oval Sink

#### COUNTERTOP PLAN VIEW



#### **EDGE SIDE VIEW**



# THREE DIMENSIONAL COUNTERTOP VIEW

