

# M060D




# **BASE CABINET DIMENSIONS**

60" W x 21.5" D x 34.5" H

# **FEATURES**

- Solid wood frame & plywood panels
- Dovetail drawers and joints
- Soft closing doors & drawers

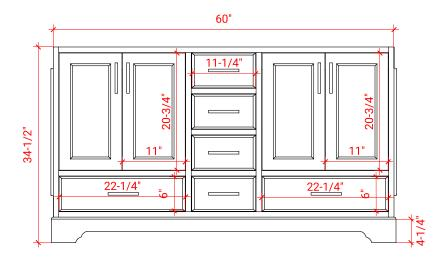
# HARDWARE FINISHES



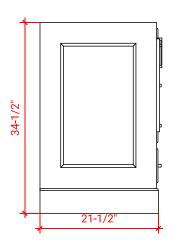
# **AVAILABLE COLORS**



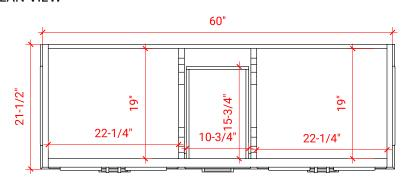
### FRONT VIEW



# SIDE VIEW



# **PLAN VIEW**



# 16-1/2" = 1"



# **OVERALL DIMENSIONS**

61" W x 22" D x 0.75" H

# **COUNTERTOP OPTIONS**



Carrara Marble CW2-061D-OVL-CT

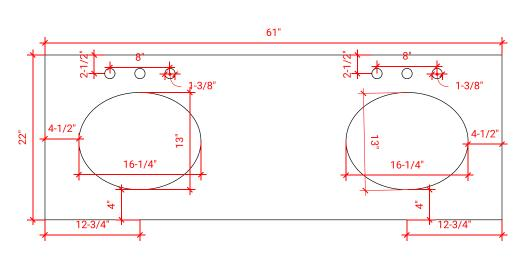
# **FEATURES**

- Solid countertop with mitered edges & seams
- Undermount white oval sink
- Pre-drilled for 8" widespread faucet

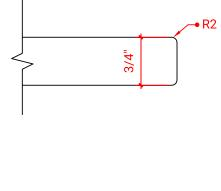
## **INCLUDED**

- Countertop
- Matching Backsplash
- Oval Sinks

## COUNTERTOP PLAN VIEW



## **EDGE SIDE VIEW**



# THREE DIMENSIONAL COUNTERTOP VIEW

