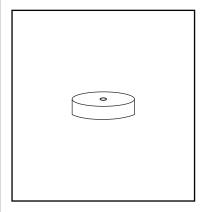
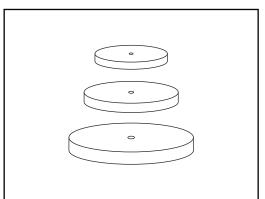
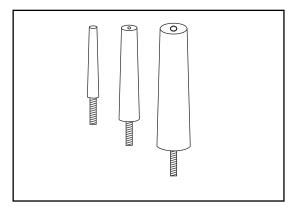
ASSEMBLY INSTRUCTION PRAXIS 3 TIER TRAY SOLID WOOD



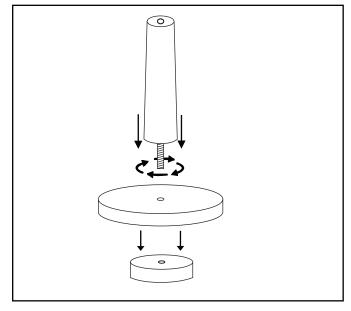
1. WOOD BASE



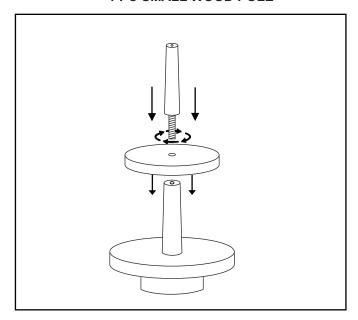
2. 1 PC LARGE WOOD PLATE 1 PC MEDIUM WOOD PLATE 1 PC SMALL WOOD PLATE



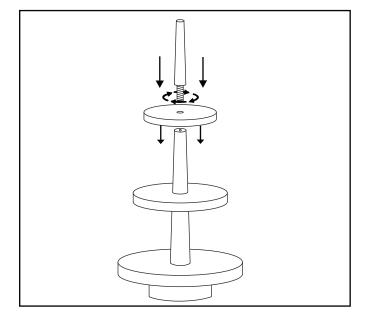
3. 1 PC LARGE WOOD POLE 1 PC MEDIUM WOOD POLE 1 PC SMALL WOOD POLE



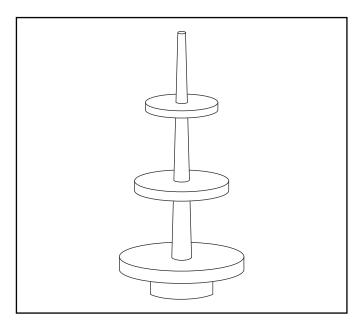
STEP-1



STEP-2



STEP-3



ASSEMBLED