# KWF210-33

33 Inch Farmhouse Workstation Single Bowl Stainless Steel Kitchen Sink



# Sink Dimensions

Overall Dimensions: 32 7/8" x 20 1/4" Bowl Dimensions: 31" x 16" Sink Depth: 10"

#### Features

- 16 Gauge Stainless Steel Construction
- Farmhouse Single Bowl Sink
- Required Minimum Cabinet Size: 36" Left to Right, 24" Front to Back
- Rear Off-Set Drain
- 3 1/2" Drain Opening
- NoiseDefend Undercoating and Sound Dampening Pads

#### **Accessories Included**

- Strainer ST-1
- Cover Cap STC-2
- Bottom Grid KBG-UN1-33
- Rolling Mat KRM-11BL
- Cutting Board KCB-WS103BB
- Cut-Out Template
- Mounting Hardware

#### CODES/STANDARDS: Product Certification

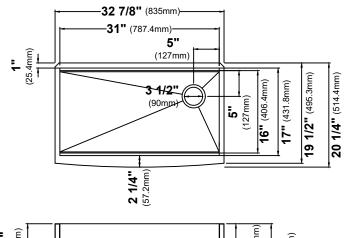
cUPC (ASME A112.19.3/CSA B45.4)

**NOTE:** It is not recommended to install this sink with a negative reveal. Doing so will prohibit the use of any workstation accessories as they will not fit.

#### Warranty

Kraus Limited Lifetime Warranty see website for details www.kraususa.com









#### **Grid Dimensions**

Overall Dimensions: 30 5/8" x 15 5/8" x 7/8"

#### Features

- Commercial grade stainless steel construction
- For Use with the KWT310-33, KWT310-33/PGM, KWF410-33, KWF410-33/PGM, KWF210-33 and KWF210-33/PGM kitchen sinks
- · Protects bottom of sink from daily wear and tear
- Rubber feet provide additonal protection

#### **Available Finishes**

- Stainless Steel
- PVD Gunmetal

#### Warranty Kraus One Year Limited Warranty

4 3/4" see website for details www.kraususa.com R 3/8"-(121.8mm) (10mm) 4 3/4" 121.8mm Ŷ , 4 3/4 (122mm) **15 5/8"** (396mm) Ш Ш 30 5/8" (777mm) <del>- -</del> n Π Π 7/8"

#### (23mm)

**Kraus USA Customer Service** 1.800.775.0703 | customerservice@kraususa.com



# Strainer Dimensions

Overall Dimensions: Ø4 1/2" x 3 3/4"

#### Features

- Premium Stainless Steel construction
- Fits Standard 3 1/2" or 4" Drain Opening
- Open/Close Stopper Prevents Debris from Clogging
  Drain Pipe

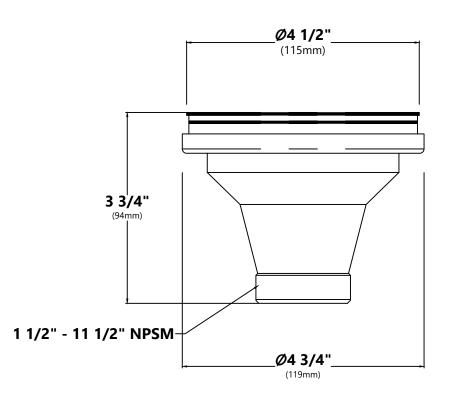
#### **Available Finishes**

• Stainless Steel



#### Warranty

Kraus Limited Lifetime Warranty see website for details www.kraususa.com





Drain Cap Dimensions

Overall Dimensions: Ø4 1/2" x 5/8"

#### Features

- Premium Stainless Steel Construction
- Fits Standard 3 1/2" Drain Opening
- Allows Water to Drain Easily When Installed
- Conceals Garbage Disposal and Waste Fittings for a Seamless Look
- Compatible with Standart Pro<sup>™</sup>, Pax<sup>™</sup>, Kore<sup>™</sup>, Outlast Microshield<sup>™</sup> and Premier<sup>™</sup> Kitchen sinks

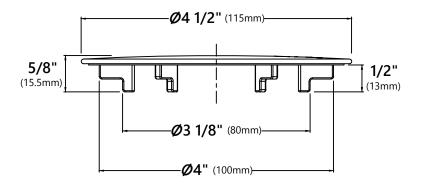
#### **Available Finishes**

- Stainless Steel
- PVD Gunmetal

#### Warranty

Kraus Limited Lifetime Warranty see website for details www.kraususa.com







## Cutting Board Dimensions

Overall Dimensions: 16 3/4" x 12" x 3/4"

#### Features

- Designed to Use Over the Sink and On the Counter
- Outer Groove Traps Liquids to Prevent Messy Counter
- BPA-free and FDA-approved

#### **Available Finishes**

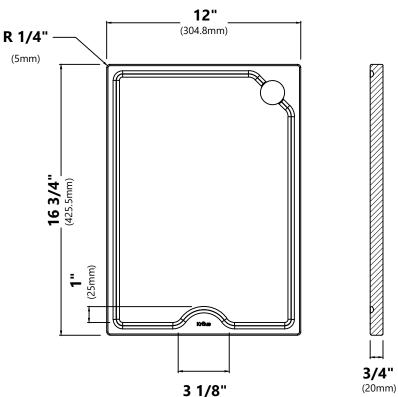
- Bamboo
- Acacia
- Sapele

NOTE: Each piece may feature unique color variations

#### Warranty

Kraus One Year Limited Warranty see website for details www.kraususa.com







### **Rolling Mat Dimensions**

Overall Dimensions: 16 7/8" x 12" x 3/8"

#### Features

- Roll-up over-the-sink drying rack
- Stainless steel construction with non-slip silicone coating
- Rolls up into a compact cylinder for storage
- Dishwasher safe
- Heat-safe up to 400° F
- Holds up to 100 lbs
- BPA-free and FDA-approved
- For Use with KFR4-33, KGF1-30, KGF1-33, KGF2-30, KGF2-33, KWF210-30, KWF210-33, KWF210-36, KWF410-30, KWF410-33, KWF410-36, KWT310-30, KWT310-33, KWT311-25, KWU110-27, KWU110-30, KWU110-32, KWU111-17, KWU111-23, KWU112-33, KWU120-45 and KWU210-57 kitchen sinks

#### **Available Colors**

- Black
- Brown
- Dark Blue
- Dark Grey
- Light Grey
- Aqua
- Green
- Red
- Yellow

#### Warranty

Kraus One Year Limited Warranty see website for details www.kraususa.com



