

Q072D




BASE CABINET DIMENSIONS

72" W x 21.75" D x 34.5" H

FEATURES

- Solid wood frame & plywood panels
- Dovetail drawers and joints
- Soft closing doors & drawers

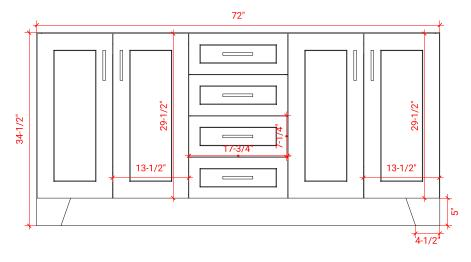
HARDWARE FINISHES



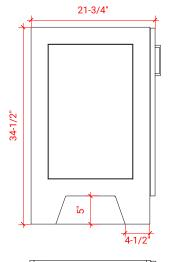
AVAILABLE COLORS



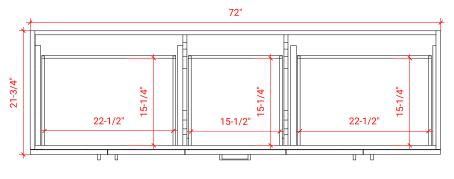
FRONT VIEW



SIDE VIEW



PLAN VIEW



16-1/2" - 4/1-/



OVERALL DIMENSIONS

73" W x 22" D x 0.75" H

COUNTERTOP OPTIONS



Carrara Marble CW2-073D-REC-CT

FEATURES

- Solid countertop with mitered edges & seams
- Undermount white rectangular sink
- Pre-drilled for 8" widespread faucet

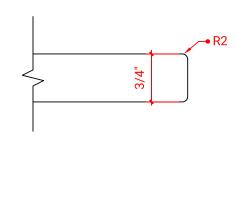
INCLUDED

- Countertop
- Matching Backsplash
- Rectangle Sinks

COUNTERTOP PLAN VIEW

73" 8" 1-3/8" 5-1/2" 17-1/4" 17-1/4" 14-1/4"

EDGE SIDE VIEW



THREE DIMENSIONAL COUNTERTOP VIEW

