Chilone wall white T082408

SPECIFICATIONS

1	

Colors & Finishes

White RAL9002

Materials = • Body in aluminum

Design By =

Ernesto Gismondi

Collection = Outdoor



Specifications = **Delivered lumens** 640lm Light output ratio 40lm/W Power consumption 16W 15W Array* Led type **CCT (Correlated Color Temperature)** 3000K CRI (Color Rendering Index) >80 Life expectancy 50000Hrs Control type On/Off Input Voltage 120-277V MAGTECH - 1 x LP1026-36-C0700 Driver **BUG Rating** B0-U4-G0

Features & Accessories

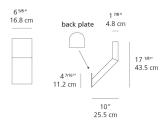
• Can be installed with light facing up or down

• Electronic driver integrated

• Standard non dimmable

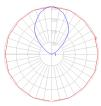
• For dimming options, please consult with your Artemide Sales Representative

Dimensions =



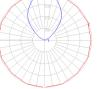
Light distribution

Indirect



Red = Max Cd. Through Vertical plane Blue = Max Cd. Through Horizontal plane Luminaire weight = 7.01 lbs / 3.18 kg

Warranty = 5 year limited warranty



last updated: 2020-06-30

We reserve the right to change specifications of our products. For the latest product information please visit www.artemide.net



Packaging =

1 Box

1 x 11-1/2" x 11-1/2" x 25-5/16" / 10.41 lbs - 29 cm x 29 cm x 64 cm / 4.72 kg