

## F049S



## BASE CABINET DIMENSIONS

48" W x 21.5" D x 34.5" H

## FEATURES

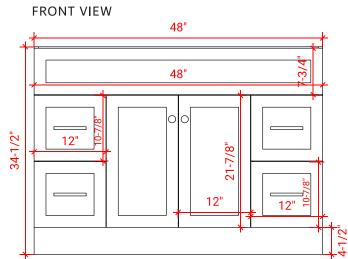
- Solid wood frame & plywood panels
- Dovetail drawers and joints
- Soft closing doors & drawers

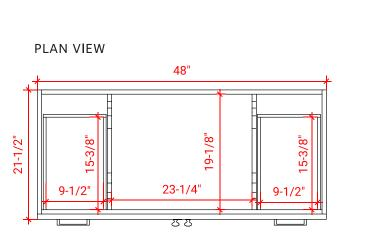
# HARDWARE FINISHES

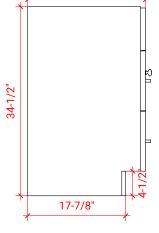




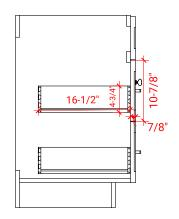
SIDE VIEW







21-1/2"







## OVERALL DIMENSIONS

49" W x 22" D x 0.75" H

## COUNTERTOP OPTIONS



Carrara Marble CW2-049S-REC-CT

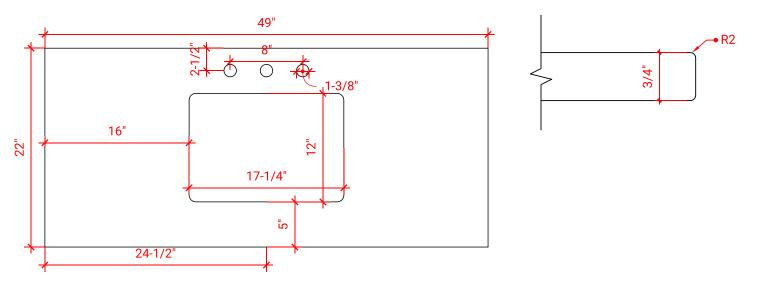
#### COUNTERTOP PLAN VIEW

### FEATURES

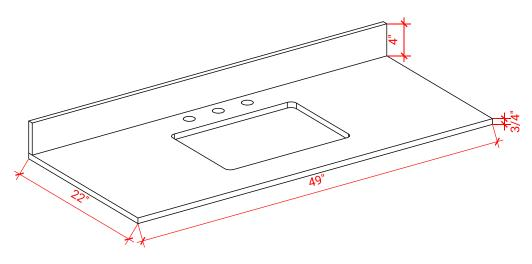
- Solid countertop with mitered edges & seams
- Undermount white rectangular sink
- Pre-drilled for 8" widespread faucet

### INCLUDED

- Countertop
- Matching Backsplash
- Sink



## THREE DIMENSIONAL COUNTERTOP VIEW





#### EDGE SIDE VIEW