

# F043S



## **BASE CABINET DIMENSIONS**

42" W x 21.5" D x 34.5" H

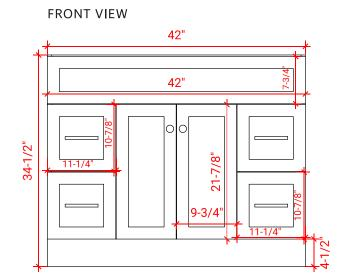
## FEATURES

- Solid wood frame & plywood panels
- Dovetail drawers and joints
- Soft closing doors & drawers

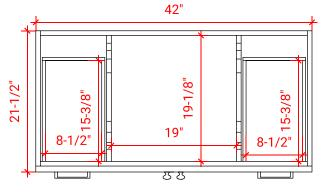
# HARDWARE FINISHES




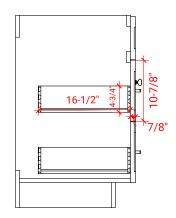




#### PLAN VIEW











## OVERALL DIMENSIONS

43" W x 22" D x 0.75" H

# COUNTERTOP OPTIONS



Carrara Marble CW2-043S-REC-CT

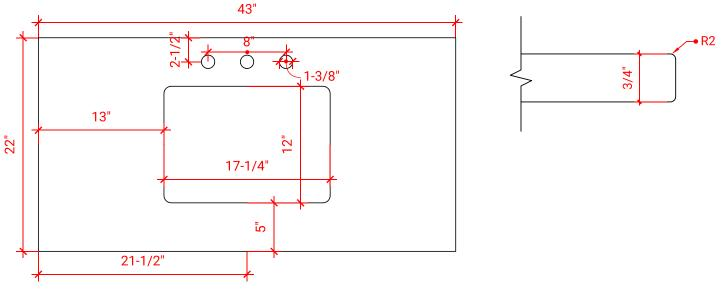
#### COUNTERTOP PLAN VIEW

### FEATURES

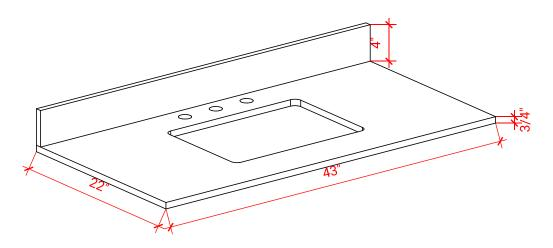
- Solid countertop with mitered edges & seams
- Undermount white rectangular sink
- Pre-drilled for 8" widespread faucet

### INCLUDED

- Countertop
- Matching Backsplash
- Sink



THREE DIMENSIONAL COUNTERTOP VIEW





#### EDGE SIDE VIEW