### **King Bed**

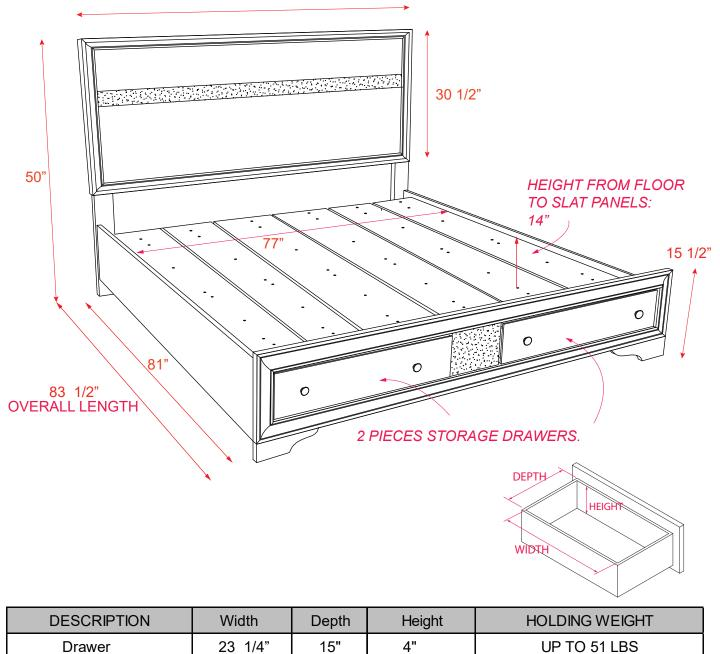
#### PACKAGES:

Carton 1: Headboard + Footboard

Carton 2: Side Rails + Slat support + Panel Support

Carton 3: Storage Drawers





79 1/4"

# **Queen Bed**

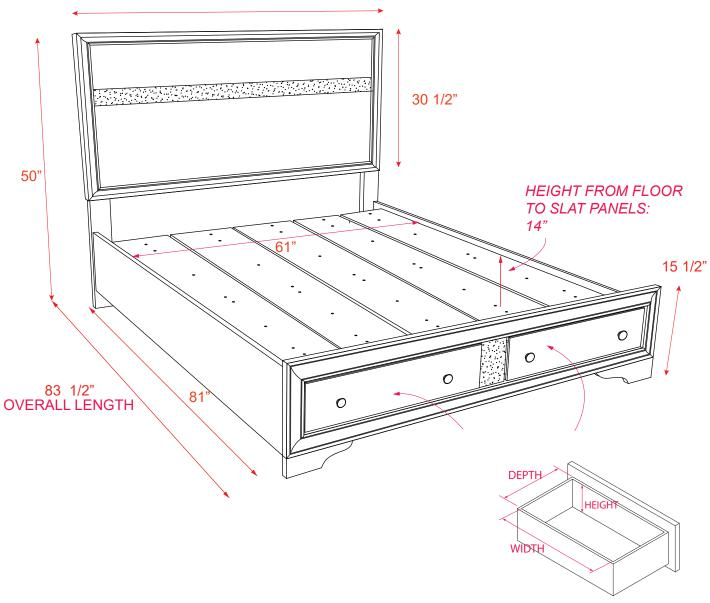
#### PACKAGES:

Carton 1: Headboard + Footboard

Carton 2: Side Rails + Slat support + Panel Support

Carton 3: Storage Drawers





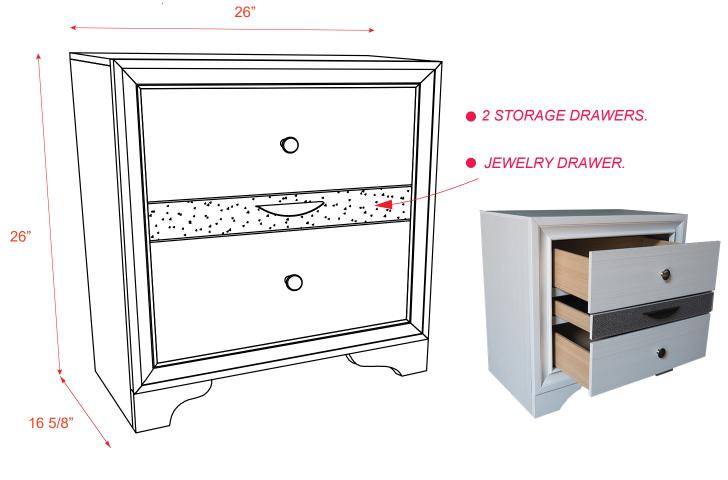
DESCRIPTION	Width	Depth	Height	HOLDING WEIGHT
Drawer	23 1/4"	15"	4"	UP TO 51 LBS

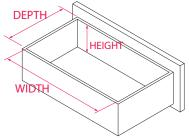
63 1/2"

### **Night Stand**

- KNOB & PULL: METAL (NICKEL FINISH)
- JEWELRY DRAWER WITH BLACK LINEN.
- STORAGE DRAWER WITH PAPER LAMINATES.
- DRAWER SLIDE- KENLIN METAL, SINGLE SLIDE.
- DOVE-TAILS DRAWER CONSTRUCTION.





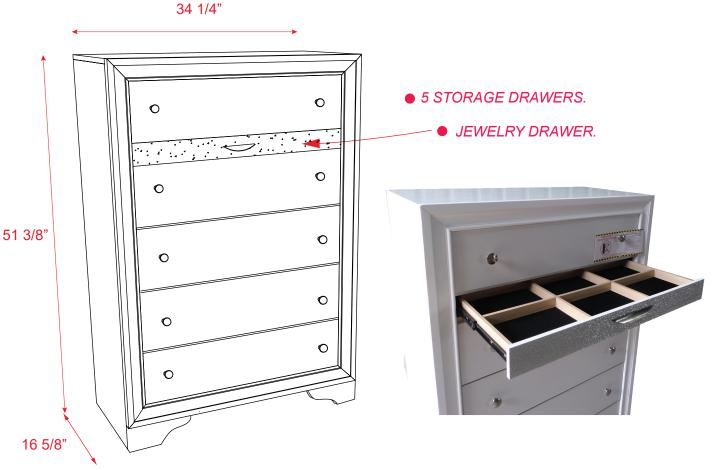


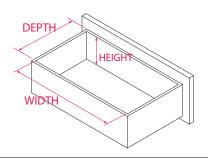
DESCRIPTION	Width	Depth	Height	HOLDING WEIGHT
Drawer	18 1/8"	13"	4"	UP TO 51 LBS
Jewelry Drawer	18 1/8"	12 1/2"	1 1/2"	

## Chest

- KNOB & PULL: METAL (NICKEL FINISH)
- JEWELRY DRAWER WITH BLACK LINEN.
- STORAGE DRAWER WITH PAPER LAMINATES.
- KENLIN METAL, SINGLE SLIDE for STORAGE DRAWERS.
- BALL BEARING METAL SLIDE FOR JEWELRY DRAWER.
- DOVE-TAILS DRAWER CONSTRUCTION.







DESCRIPTION	Width	Depth	Height	HOLDING WEIGHT
Drawer	26 3/8"	13"	4"	UP TO 51 LBS
Jewelry Drawer	25 5/8"	12 1/2"	1 1/2"	

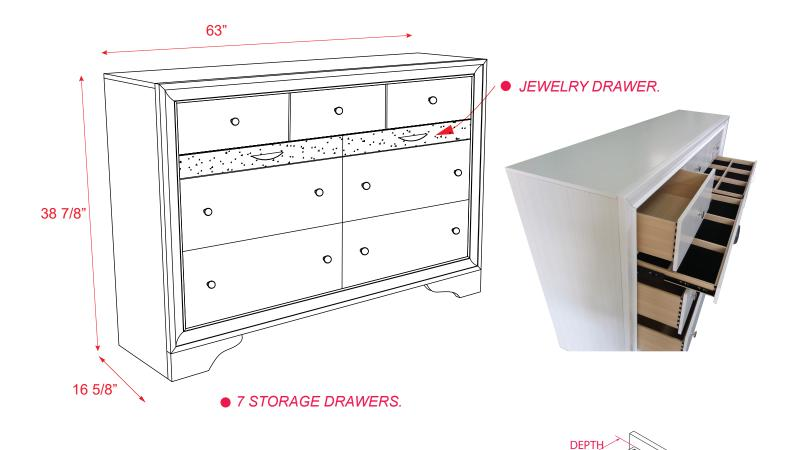
#### Dresser

- KNOB & PULL: METAL (NICKEL FINISH)
- JEWELRY DRAWER WITH BLACK LINEN.
- STORAGE DRAWER WITH PAPER LAMINATES.
- KENLIN METAL, SINGLE SLIDE for STORAGE DRAWERS.
- BALL BEARING METAL SLIDE FOR JEWELRY DRAWER.
- DOVE-TAILS DRAWER CONSTRUCTION.



HEIGHT

WIDTH

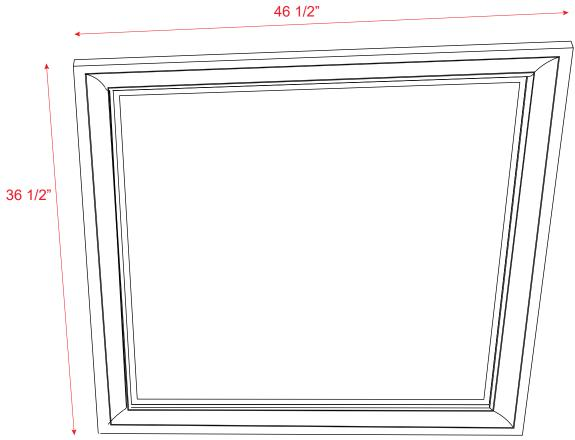


DESCRIPTION	Width	Depth	Height	HOLDING WEIGHT
Upper Drawers	17"	13"	5 1/4"	UP TO 51 LBS
Lower Drawers	26 3/4"	13"	6 1/8"	UP TO 51 LBS
Jewelry Drawers	26 "	12 1/2"	1 1/2"	

## Mirror

#### • FLAT MIRROR. • SOLID WOOD FRAME





Frame Thickness: 1 1/8"