

#### A043S-R



# **BASE CABINET DIMENSIONS**

42" W x 21.5" D x 34.5" H

## **FEATURES**

- Solid wood frame & plywood panels
- Dovetail drawers and joints
- Soft closing doors & drawers

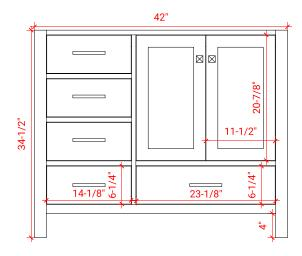
## HARDWARE FINISHES



## **AVAILABLE COLORS**

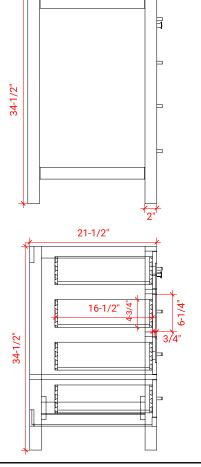


#### **FRONT VIEW**

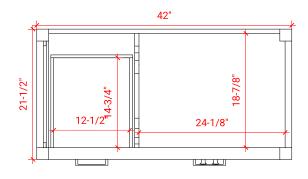


#### SIDE VIEW

21-1/2"



## **PLAN VIEW**





## **OVERALL DIMENSIONS**

43" W x 22" D x 0.75" H

# **COUNTERTOP OPTIONS**



Carrara Marble CW2-043S-R-REC-CT

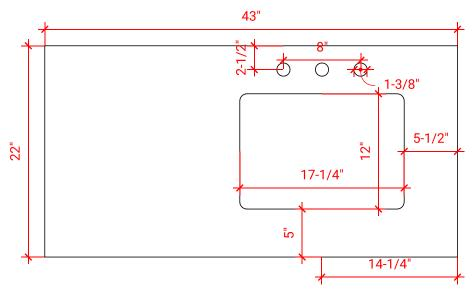
## **FEATURES**

- Solid countertop with mitered edges & seams
- Undermount white rectangular sink
- Pre-drilled for 8" widespread faucet

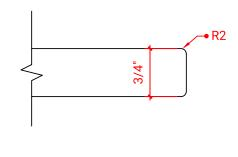
#### **INCLUDED**

- Countertop
- Matching Backsplash
- Rectangle Sink

## COUNTERTOP PLAN VIEW



#### **EDGE SIDE VIEW**



## THREE DIMENSIONAL COUNTERTOP VIEW

