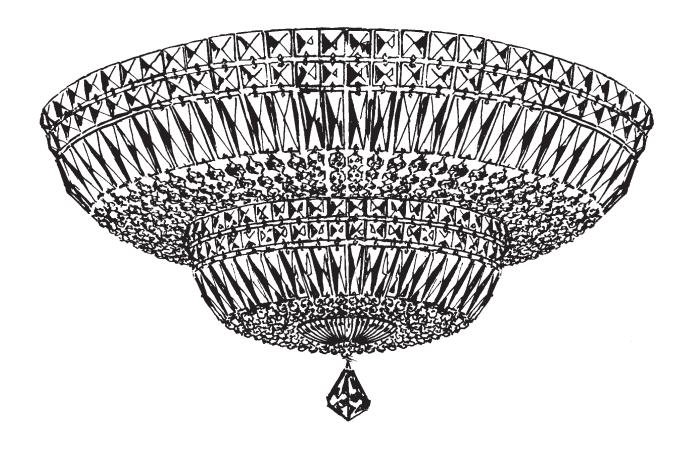
SCHONBEK®

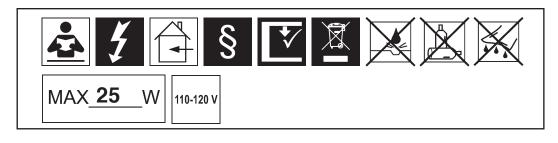
PETIT CRYSTAL DELUXE 5895- ___ M



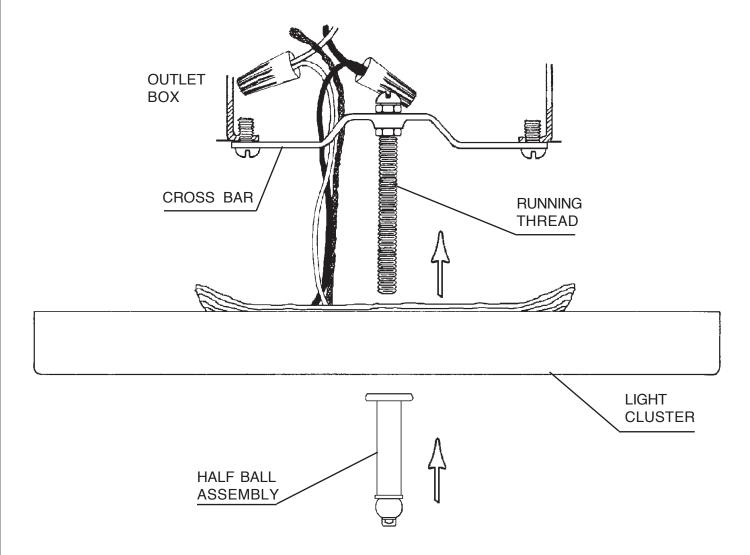
THIS DESIGN IS THE PROPRIETARY TRADE DRESS/TRADEMARK OF SWAROVSKILIGHTING, LTD.

13 Lights
Diameter: 24"
Body Length: 12"
Hanging Weight: 24 lbs.






All electrical components must be installed by a licensed electrician in accordance with the National Electric Code and the appropriate local electrical codes.




1 Remove crossbar from light cluster and attach to outlet box.

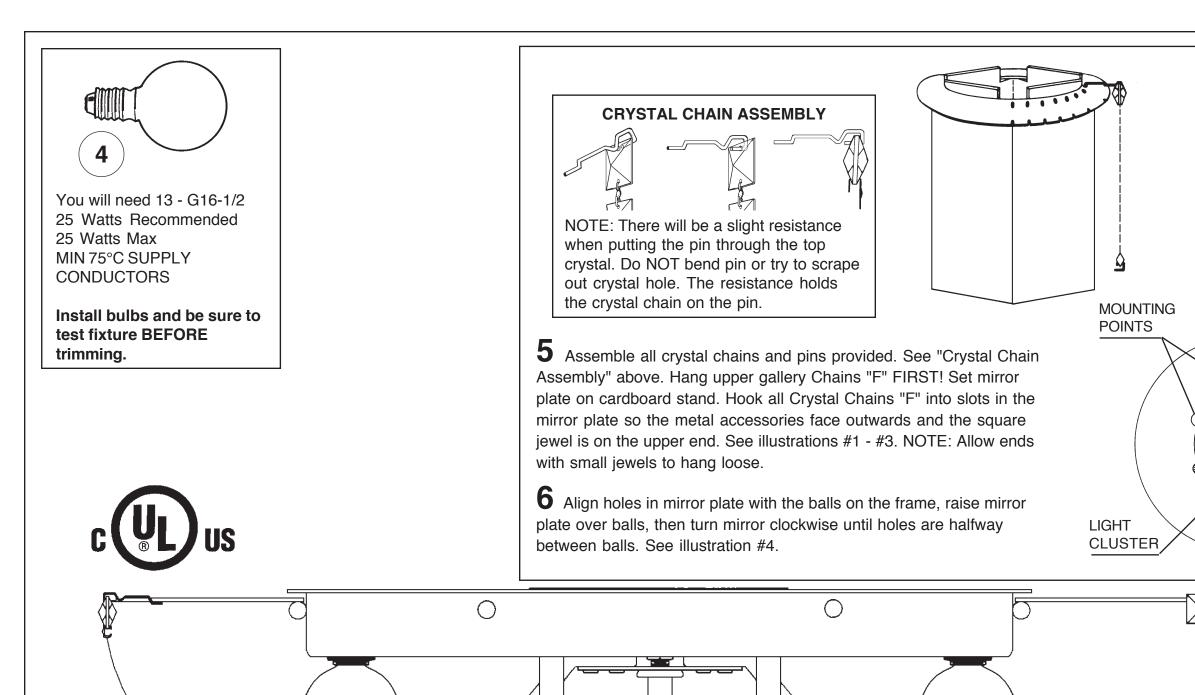
2 Feed stem wires through crossbar and attach to power wires in outlet box.

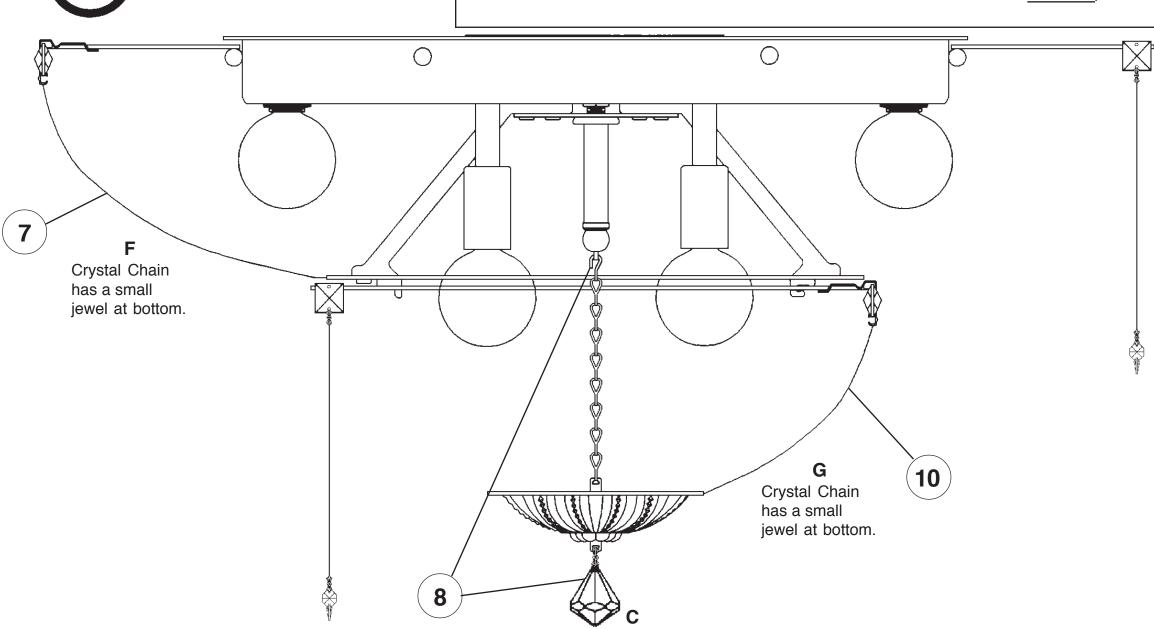
3 Place light cluster over thread attached to crossbar and secure with half ball assembly.





PAGE 6 5895-___ __M 5895-___ __M





9 Hang lower gallery Chains "G" SEC-OND! Turn cardboard stand over that was used for Chains "F" (notches on bottom and squeeze into a long diamond shape) and then set lower mirror plate on cardboard stand. Hook all Chains "G" into slots in the lower mirror plate so that the metal accessories face outwards and square jewel is on the upper end. (See illustrations #1 - #3.) NOTE: Allow ends with small jewels to hang loose.

ILLUSTRATION 4

ILLUSTRATION 1

ILLUSTRATION 3

ILLUSTRATION 2

MIRROR

PLATE