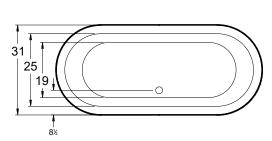
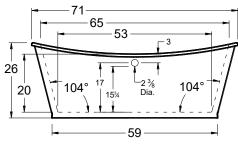
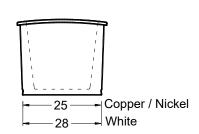
# SMOOTH DARK COPPER SAWYER™ 7131

Always check the website for the most updated specifications: www.americh.com









All bathtub dimensions are  $\pm 1/2$ ".

## **CODES AND COMPLIANCE**

Americh products meet or exceed these standards:

- Underwriters Laboratories (UL)
- Underwriters Laboratories Canada (cUL)
- Canadian Standards Association (CSA)
- ANSI Z124.1

Contact Americh for additional approvals.

#### **INSTALLATION TIPS**

- Install product according to Owners Manual and local codes.
- Hot water supply should be 65-75% of tub capacity or greater. Always consult your local plumber for recommendations as installations will vary.

#### **DIMENSIONS**

 $71'' \times 31'' \times 26''$  (  $1804 \times 788 \times 661$  mm) Gallon to Overflow = 80 (Liters = 303)

**MATERIAL:** 14 Gauge Copper with a Smooth Dark Copper exterior & a White Acrylic interior.

TUB FLOOR: Non-Textured

**Undermount:** No

### **OPTIONAL ACCESSORIES**

- Decorative Towel Rings (4 Max) are available for Copper or Nickel tubs (Diagram Required).
- Pillow: 12"
- Waste & Overflow Upgrades
  - Linear Waste & Overflow

#### **STANDARD EQUIPMENT:**

 Integral Waste & Overflow in polished chrome trim Note: Available with PB, PN, SN, ORB or WH trim at no additional charge if specified at time of order. (Requests after order is shipped are subject to \$75 charge for trim.)

