

## F072D



# **BASE CABINET DIMENSIONS**

72" W x 21.5" D x 34.5" H


# **FEATURES**

- Solid wood frame & plywood panels
- Dovetail drawers and joints
- Soft closing doors & drawers

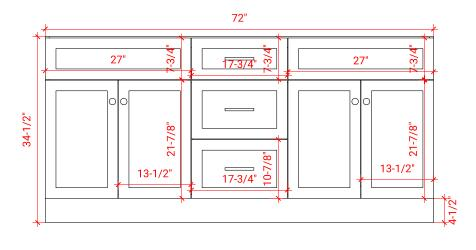
### HARDWARE FINISHES



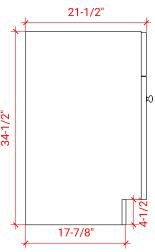
### **AVAILABLE COLORS**



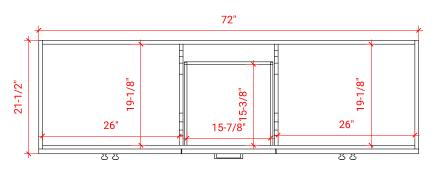
### **FRONT VIEW**

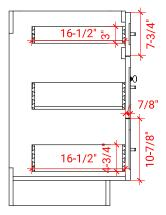


### SIDE VIEW



### **PLAN VIEW**







### **OVERALL DIMENSIONS**

73" W x 22" D x 0.75" H

### **COUNTERTOP OPTIONS**



Carrara Marble CW2-073D-REC-CT

### **FEATURES**

- Solid countertop with mitered edges & seams
- Undermount white rectangular sink
- Pre-drilled for 8" widespread faucet

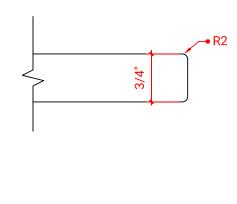
### **INCLUDED**

- Countertop
- Matching Backsplash
- Rectangle Sinks

# COUNTERTOP PLAN VIEW

# 73" 8" 1-3/8" 5-1/2" 17-1/4" 17-1/4" 14-1/4"

### **EDGE SIDE VIEW**



### THREE DIMENSIONAL COUNTERTOP VIEW

