

#### A055S



# **BASE CABINET DIMENSIONS**

54" W x 21.5" D x 34.5" H

## **FEATURES**

- Solid wood frame & plywood panels
- Dovetail drawers and joints
- Soft closing doors & drawers

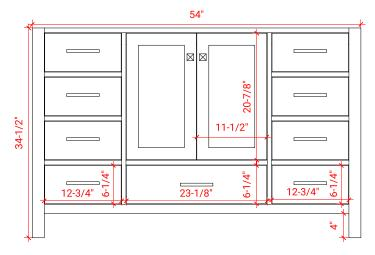
# HARDWARE FINISHES



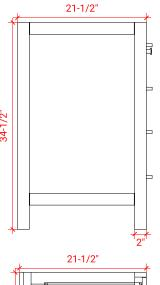
## **AVAILABLE COLORS**



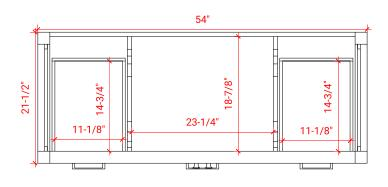
### **FRONT VIEW**

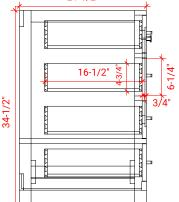


#### SIDE VIEW



### **PLAN VIEW**







## **OVERALL DIMENSIONS**

55" W x 22" D x 0.75" H

# **COUNTERTOP OPTIONS**



Carrara Marble CW2-055S-REC-CT

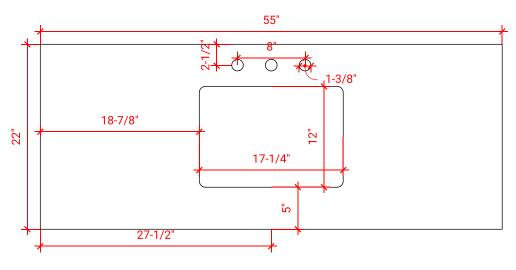
## **FEATURES**

- Solid countertop with mitered edges & seams
- Undermount white rectangular sink
- Pre-drilled for 8" widespread faucet

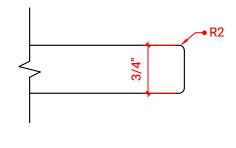
#### **INCLUDED**

- Countertop
- Matching Backsplash
- Rectangle Sink

#### COUNTERTOP PLAN VIEW



#### **EDGE SIDE VIEW**



## THREE DIMENSIONAL COUNTERTOP VIEW

