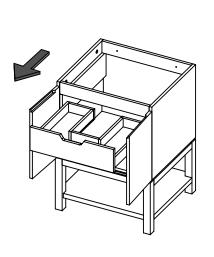
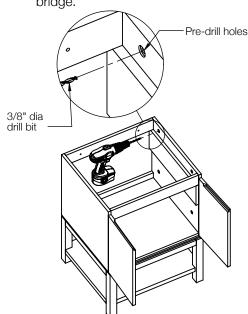


INSTALLATION INSTRUCTIONS

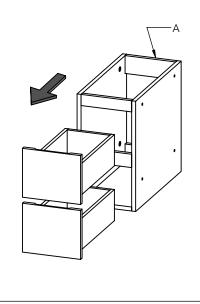
Remove drawer from EMMET vanity. 1 See drawer removal below. (EMMET vanity sold separately.)



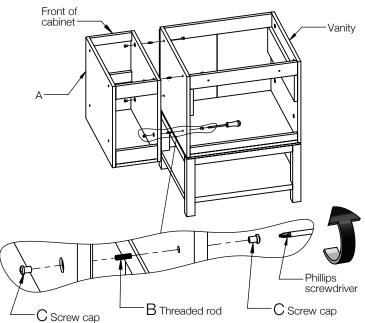
Finish drilling the pre-drilled holes in EMMET vanity. Make sure to drill only the side that will connect to EMMET bridge. Pre-drill holes



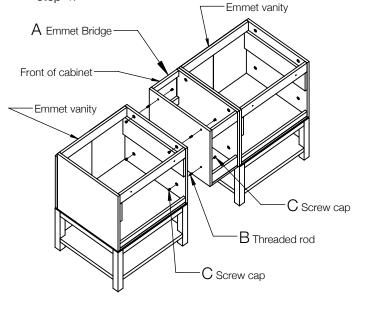
3 Remove drawer from EMMET bridge (A). See drawer removal below.

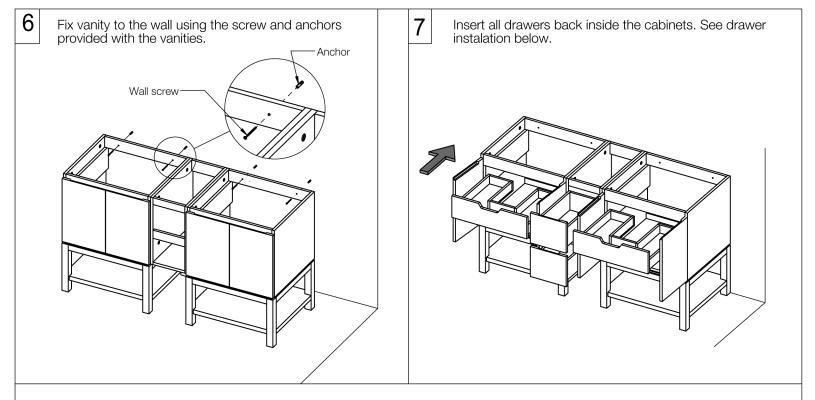


Attach EMMET bridge (A) to vanity by screwing the threaded rod (B) into screw cap (C) as shown below. Use a phillips 4 screwdriver to tighten the screw caps.



5 Repeat step 1 and 2 using second vanity. Attach second vanity to the other side of EMMET bridge (A) by repeating step 4.





DRAWER REMOVAL AND INSTALLATION

