

#### **F060S**



## **BASE CABINET DIMENSIONS**

60" W x 21.5" D x 34.5" H

## **FEATURES**

- Solid wood frame & plywood panels
- Dovetail drawers and joints
- Soft closing doors & drawers

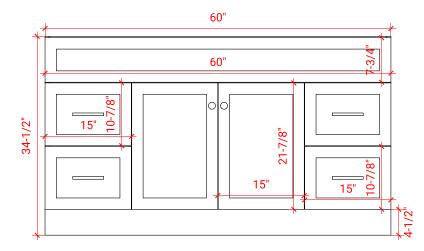
## HARDWARE FINISHES



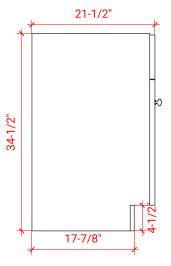
## **AVAILABLE COLORS**



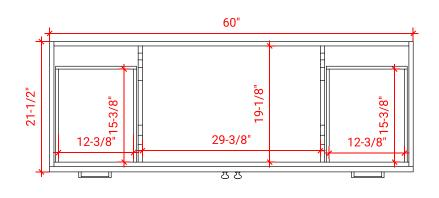
#### **FRONT VIEW**

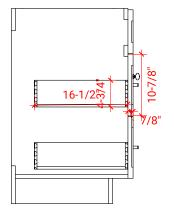


## SIDE VIEW



#### **PLAN VIEW**







## **OVERALL DIMENSIONS**

61" W x 22" D x 0.75" H

# **COUNTERTOP OPTIONS**



Carrara Marble CW2-061S-OVL-CT

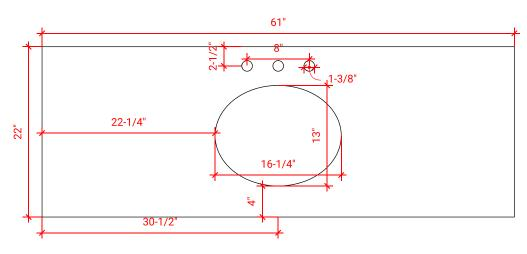
## **FEATURES**

- Solid countertop with mitered edges & seams
- Undermount white oval sink
- Pre-drilled for 8" widespread faucet

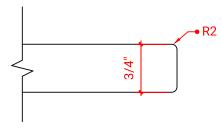
#### **INCLUDED**

- Countertop
- Matching Backsplash
- Oval Sink

#### COUNTERTOP PLAN VIEW



#### **EDGE SIDE VIEW**



## THREE DIMENSIONAL COUNTERTOP VIEW

