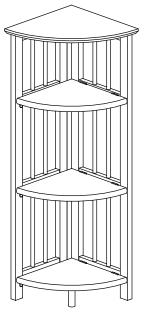
Assembly Instruction Sheet Item No. 315-1X Folding 4-Tier Corner Shelf



LIST OF PARTS



Snap on Mantel Top 1 PC

LIST OF HARDWARE



Front Support MS0952V 1 PC

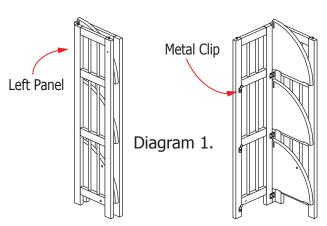


Anti-Tipping



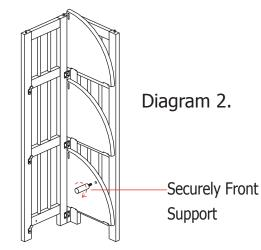
Screw P6 x 5/8" RF10080 2 pcs. (A) Management of the control of the

Screw P6 x 1 1/4" Metal Plate RF10103 RF40214 2 pcs. 2 pcs.



1. Open the left panel and right side panel of corner shelf as shown in Diagram $1. \,$

"It is dangerous to stack two units one on top of the other. The small base isn't stable enough for such combination."



2. Put the front support (MS0952V) into the hole under the Bottom shelf as per Diagram 2.

