CARE AND MAINTENANCE

Store outdoor furniture indoors or cover well when not in use.

Remove wooden furniture from standing water. Dust regularly with small brush or vacuum Spills should be taken care of immediately before they harden or stain with a slightly dampened sponge.



NOTICE

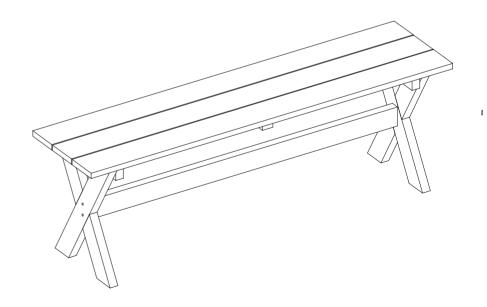
- * Please make sure that you have all parts indicated before you begin assembly of this item
- * This item should be assembled on a soft surface to prevent scratching the finish during assembly
- * This item may require periodic tightening

Part List and Hardware List

PIECE	DESCRIPTION	PICTURE	QUANTITY
А	Leg		4X
В	Cross bar of leg		1X
С	Seat frame	ET THE	1X
D	Screw	0	4X
Е	Allen bolt		4X
H1	Eru M8		4X
H2	Washer	0	4X
Н3	French M13	<u></u>	1X
H4	Allen key	4 mm	1X
H5	Allen key	5 mm	1X

Model# PAT7021

Product Dimensions: 55.12" W x 13.78" D x 17.72" H



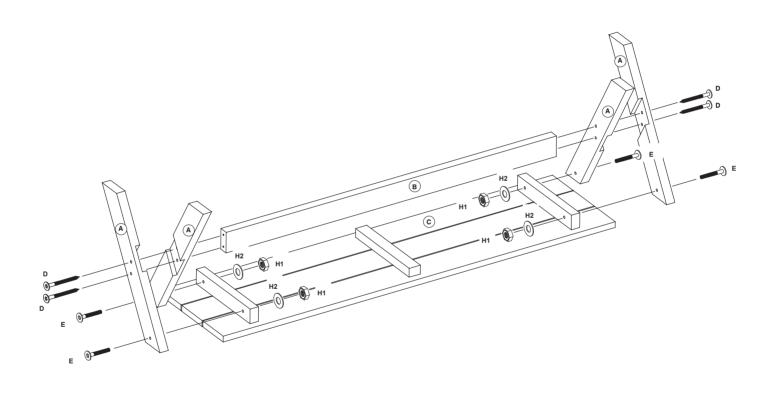
PREPARATION

Before beginning assembly of product, make sure all parts are present. Compare parts with package contents list and hardware contents list. If any part is missing or damaged, do not attempt to assemble the product.

Estimated Assembly Time: 20 minutes.

Tools Required for Assembly (included): Allen Key





Step 1
Attached (A) to (B),(C), Using(D) tighten.E & H1 tighten with (H3),(H4),(H5),insert (H2) between (E) & (H1)

CARE AND MAINTENANCE

Store outdoor furniture indoors or cover well when not in use.

Remove wooden furniture from standing water. Dust regularly with small brush or vacuum Spills should be taken care of immediately before they harden or stain with a slightly dampened sponge.



NOTICE

- * Please make sure that you have all parts indicated before you begin assembly of this item
- * This item should be assembled on a soft surface to prevent scratching the finish during assembly
- * This item may require periodic tightening

Part List and Hardware List

PIECE	DESCRIPTION	PICTURE	QUANTITY
А	Leg		4X
В	Cross bar of leg		1X
С	Top table		1X
D	Screw	0	4X
Е	Allen bolt		4X
H1	Eru M8	©	4X
H2	Washer	0	4X
Н3	French M13		1X
H4	Allen key	5 mm	1X
H5	Allen key	4 mm	1X

Model# PAT7021A

Product Dimensions:31.5" W x 63" D x 29.5" H



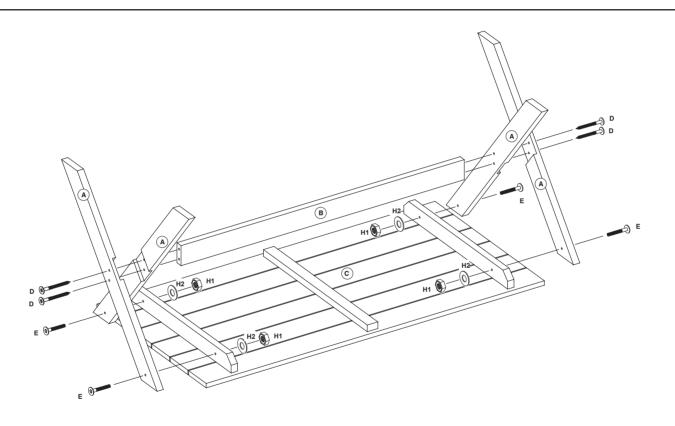
PREPARATION

Before beginning assembly of product, make sure all parts are present. Compare parts with package contents list and hardware contents list. If any part is missing or damaged, do not attempt to assemble the product.

Estimated Assembly Time: 30 minutes.

Tools Required for Assembly (included): Allen Key





Step 1
Attached (A) to (B), (C), Using (D) tighten.(E) & (H1) tighten with H3,H4,H5,insert (H2) between (E) & (H1)