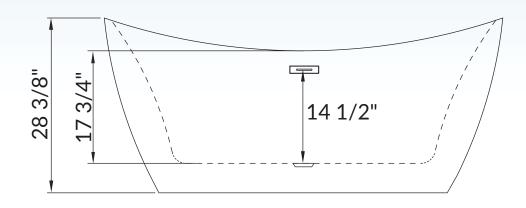
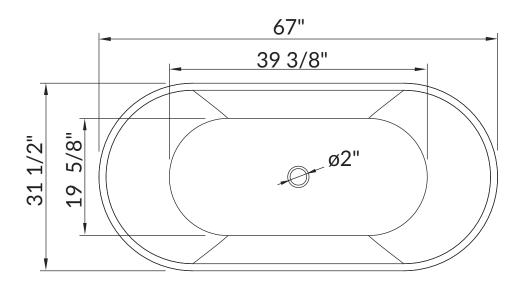
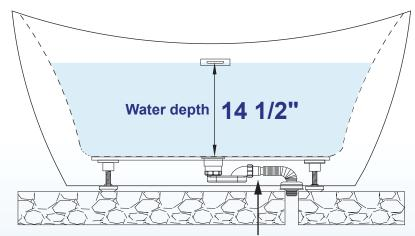
# WOODBRIDGE®

# B0010/BTA1515







## Anti- leak drain and pipe

#### **IMPORTANT** I

### INFORMATION

• Measurements are +1/2" and subject to change without notice

• Pls measure tub on-site before installation

- Specifications & Configurations are subject to change without notice
- Please note that installer(s) must be certify or warranty will be voided.
- Measurements herein supersede all others published prior to purblication date shown below
- Before ordering or installing, please consider future access to equipment

## woodbridgebath.com