

# M030S




## **BASE CABINET DIMENSIONS**

30" W x 21.5" D x 34.5" H

# **FEATURES**

- Solid wood frame & plywood panels
- Dovetail drawers and joints
- Soft closing doors & drawers

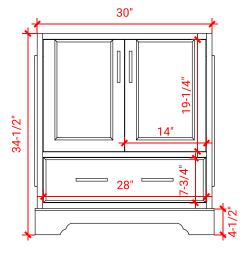
# HARDWARE FINISHES



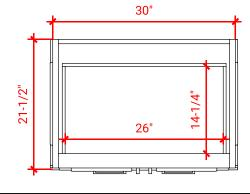
## **AVAILABLE COLORS**



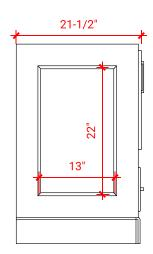
#### **FRONT VIEW**

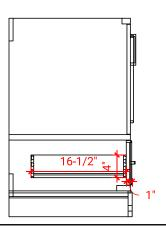


#### **PLAN VIEW**



#### SIDE VIEW







## **OVERALL DIMENSIONS**

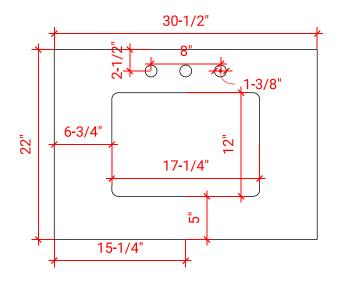
30.5" W x 22" D x 0.75" H

## **COUNTERTOP OPTIONS**



Carrara Marble CW2-031S-REC-CT

#### COUNTERTOP PLAN VIEW



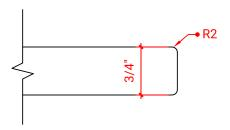
## **FEATURES**

- Solid countertop with mitered edges & seams
- Undermount white rectangular sink
- Pre-drilled for 8" widespread faucet

#### **INCLUDED**

- Countertop
- Matching Backsplash
- Rectangle Sink

#### **EDGE SIDE VIEW**



# THREE DIMENSIONAL COUNTERTOP VIEW

