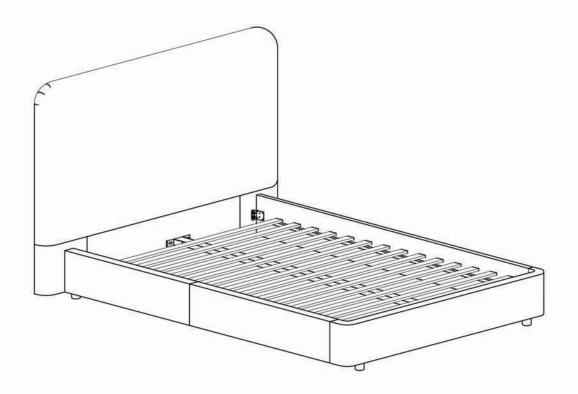


ASSEMBLY INSTRUCTIONS.

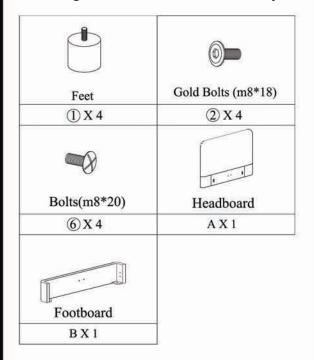
SAMARA KING BED BLUE VELVET

RN-1126-26

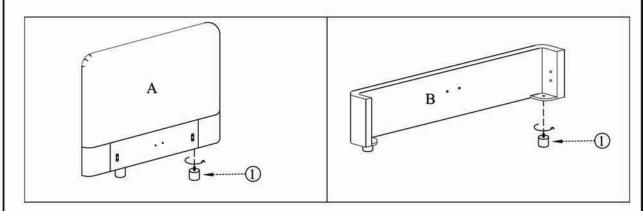


THANK YOU FOR YOUR PURCHASE!

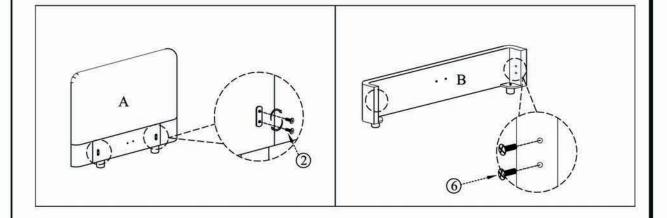
PARTS AND HARDWARE.



STEP 1.



STEP 2.

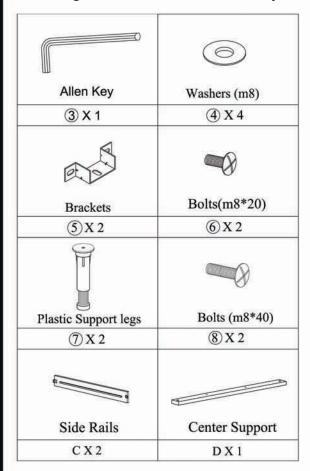


NOTES.

Thank you for purchasing this quality product! Be sure to check all packing material careful for small part that may have come loose inside the carton during shipping.

CAUTION: The item is heavy, assembly should be performed by two people.

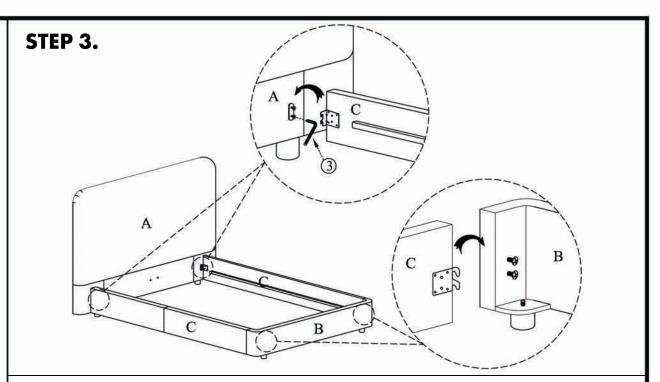
PARTS AND HARDWARE.



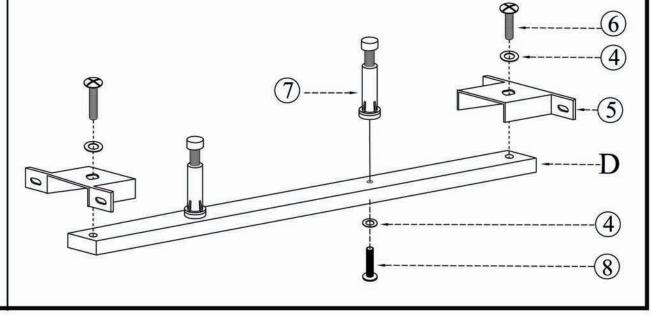
NOTES.

Thank you for purchasing this quality product! Be sure to check all packing material careful for small part that may have come loose inside the carton during shipping.

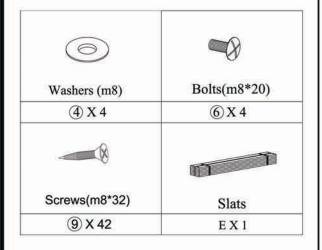
CAUTION: The item is heavy, assembly should be performed by two people.



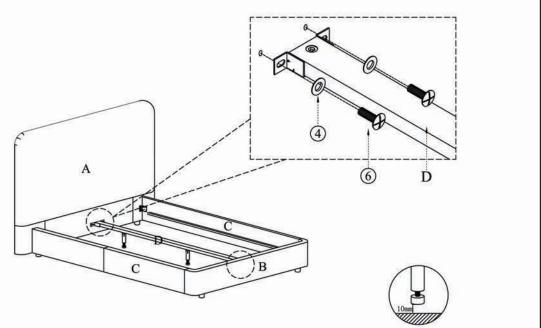
STEP 4.



PARTS AND HARDWARE.







NOTES.

Thank you for purchasing this quality product! Be sure to check all packing material careful for small part that may have come loose inside the carton during shipping.

CAUTION: The item is heavy, assembly should be performed by two people.

