

M030S




BASE CABINET DIMENSIONS

30" W x 21.5" D x 34.5" H

FEATURES

- Solid wood frame & plywood panels
- Dovetail drawers and joints
- Soft closing doors & drawers

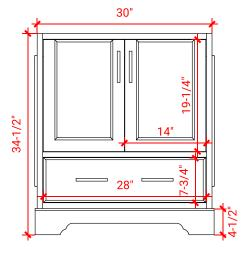
HARDWARE FINISHES



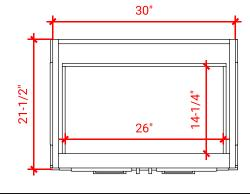
AVAILABLE COLORS



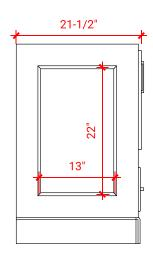
FRONT VIEW

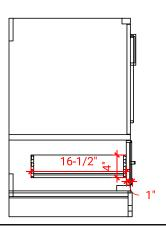


PLAN VIEW



SIDE VIEW







OVERALL DIMENSIONS

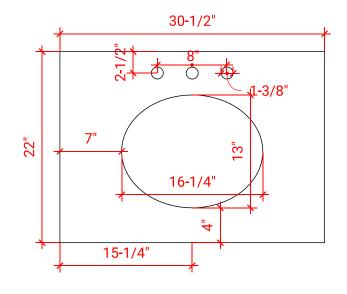
30.5" W x 22" D x 0.75" H

COUNTERTOP OPTIONS



Carrara Marble CW2-031S-OVL-CT

COUNTERTOP PLAN VIEW



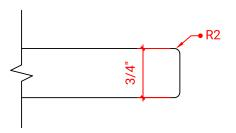
FEATURES

- Solid countertop with mitered edges & seams
- Undermount white oval sink
- Pre-drilled for 8" widespread faucet

INCLUDED

- Countertop
- Matching Backsplash
- Oval Sink

EDGE SIDE VIEW



THREE DIMENSIONAL COUNTERTOP VIEW

