# H036S-L



# BASE CABINET DIMENSIONS

36" W x 21.5" D x 33.5" H

# FEATURES

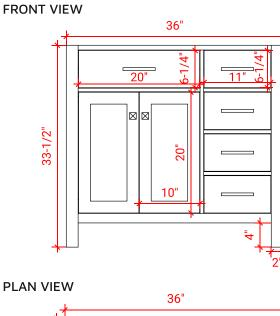
- Solid wood frame with engineered wood panels
- Dovetail drawers and joints
- Soft closing doors & drawers

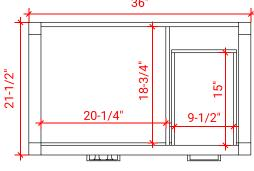
## HARDWARE FINISHES



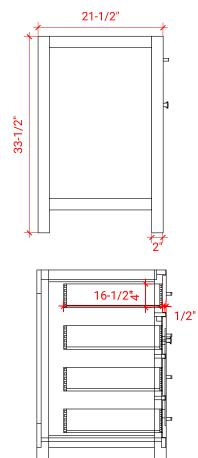
# AVAILABLE COLORS







SIDE VIEW



### **OVERALL DIMENSIONS**

37" W x 22" D x 0.75" H

# COUNTERTOP OPTIONS



Carrara Marble CW2-037S-L-REC-CT

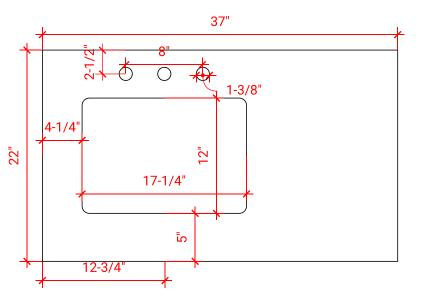
#### COUNTERTOP PLAN VIEW

#### FEATURES

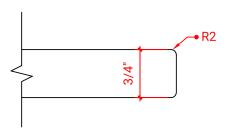
- Solid countertop with mitered edges & seams
- Undermount white rectangular sink
- Pre-drilled for 8" widespread faucet

#### INCLUDED

- Countertop
- Matching Backsplash
- Rectangle Sink



#### EDGE SIDE VIEW



### THREE DIMENSIONAL COUNTERTOP VIEW

