

#### INSTALLATION INSTRUCTIONS

Confidentional: A

SKU: MS560-CAB

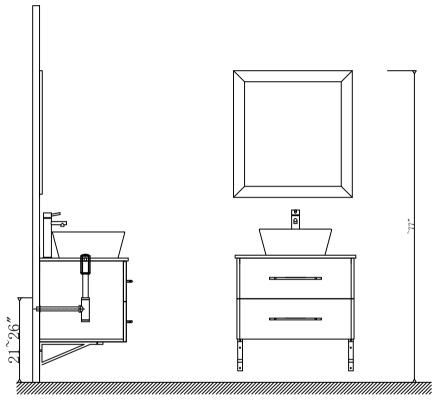
SIZE:29.1"x21.7"x20.2"

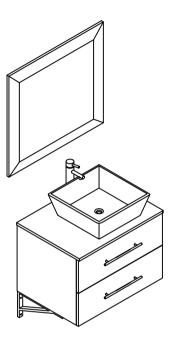
PROHIBIT COPY

.Prior to installation please check received items against the Packing List Please report any missing items to your local dealer immediateloy.

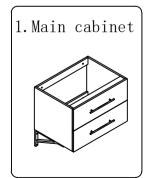
. Protect all surfaces from sharp objects, high heat sources, direct prolonged sunlight and chemical hazards.

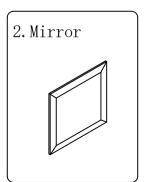
. Professional installation recommended.

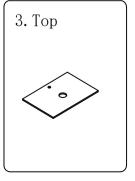


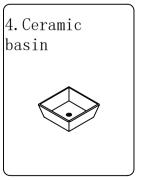


### PACKING LIST











#### **INSTALLATION INSTRUCTIONS**

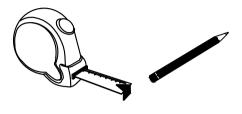
Confidentional: A

SKU: MS560-CAB

SIZE:29.1"x21.7"x20.2"

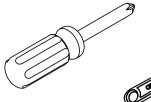
PROHIBIT COPY

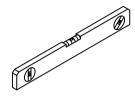
# REQUIRED TOOLS



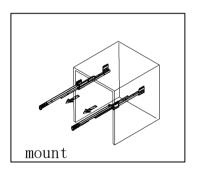


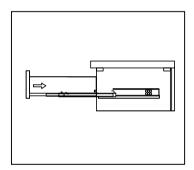


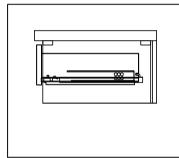


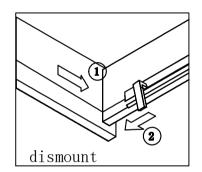


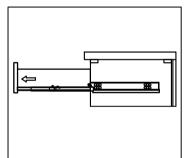
## DRAWER SLIDER ATTACHMENT AND DETACHMENT



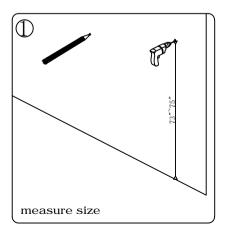


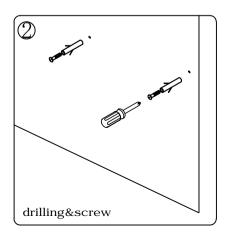


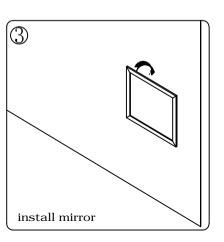




### MIRROR INSTALLATION









### INSTALLATION INSTRUCTIONS

Confidentional: A

SKU: MS560-CAB

SIZE:29.1"x21.7"x20.2"

PROHIBIT COPY

