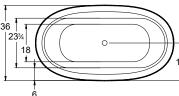


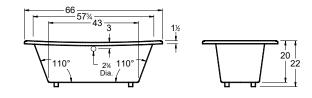
ESMERALDA 6636

Always check the website for the most updated specifications: www.americh.com

P

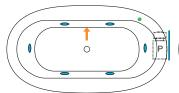


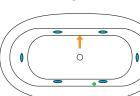




All bathtub dimensions are $\pm 1/2''$.

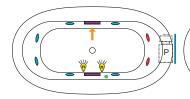
Builder Series



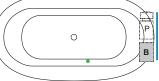


Luxury Series

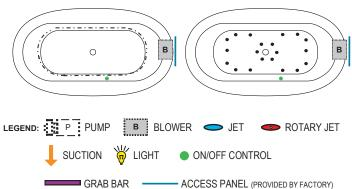
Platinum Series



Combination (pump and blower location only)



Airbath System II Airbath System III



INSTALLATION TIPS

- Install according to Owner's Manual and local codes. Always consult your local plumber for recommendations.
- Certain options or altering the pump/blower location may cause the pump/blower to extend beyond the tub decking.
- Airbath III units may be $1 \frac{1}{2}' 2 \frac{1}{2}''$ taller than stated.
- Hot water supply should be 65-75% of the tub capacity or greater.
- Cut Dimensions: 64"x34" It is recommended to wait for unit to arrive before cutting.
- All specifications are subject to change without notice.
- The combination of multiple systems and options may require components to stick out and/or be remotely installed in the field.

DIMENSIONS:

 $66'' \times 36'' \times 22'' (1676 \times 915 \times 559 \text{ mm})$ Whirlpool Operating Gallons = 45 (Liters = 170) Gallon to Overflow = 63 (Liters = 238)

MATERIAL: Acrylic

TUB FLOOR: Non-Textured

UNDERMOUNT: Yes (Faucets can be deck mounted)

- Advise Americh when ordering to ensure there are no issues with deck mounted controls.
- Always take dimensions directly from the unit.

ELECTRICAL REQUIREMENTS

Americh recommends one 20 amp ground fault circuit interrupter (GFCI) for each power supply provided with the bathtub.

STANDARD EQUIPMENT:

Adjustable Feet

OPTIONAL ACCESSORIES

- Chromatherapy^{*}
- Grab Bars: 9" *- 14" 16"
- High Density Insulation*
- iBath Sound System
- Inline Heater (whirlpool only)
- Jets: Additional or Rotary*
- Lo Profile Tub Edge
- Ozone System (whirlpool and/or Airbath only)
- Pillows: 12" * Angle
- Remote Control Upgrade (select series only)
- Serenity Soak (tub only)
- Syllent Pump with Heated Air*
- Thermal Comfort System (TCS must be at opposite end if used with VSM)
- Tile Flange Kit
- Trim Kit Upgrade*
- Vibro Sonic Massage
 - (VSM must be at opposite end if used with TCS)
- Waste & Overflows Upgrades
 - Cable Drive Waste & Overflow*
 - PVC Waste & Overflow⁺
 - Linear Waste & Overflow
- (*) Standard on Platinum Series
- (+) Standard on Luxury Series

CODES AND COMPLIANCE

Americh products meet or exceed the following standards:

- Underwriters Laboratories (UL)
- Underwriters Laboratories Canada (cUL)
- Canadian Standards Association (CSA)

• ANSI Z124.1 • ANSI A112-19.7 • ANSI A112.19.8 Contact Americh for additional approvals.