

F049S



BASE CABINET DIMENSIONS

48" W x 21.5" D x 34.5" H

FEATURES

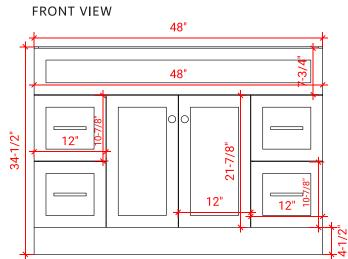
- Solid wood frame & plywood panels
- Dovetail drawers and joints
- Soft closing doors & drawers

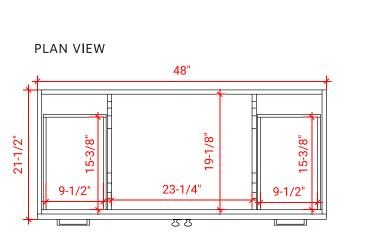
HARDWARE FINISHES

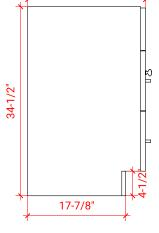




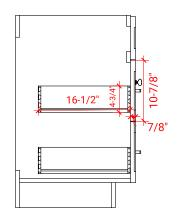
SIDE VIEW







21-1/2"







OVERALL DIMENSIONS

49" W x 22" D x 1.5" H

COUNTERTOP OPTIONS





Carrara Marble CW-049S-REC-CT

22

White Quartz WQ-049S-REC-CT

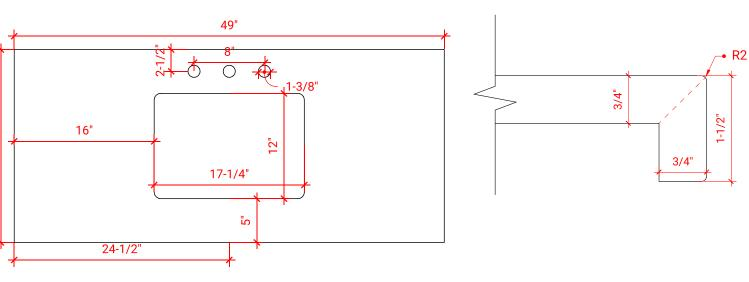
COUNTERTOP PLAN VIEW

FEATURES

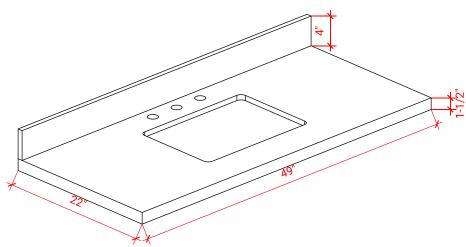
- Solid countertop with mitered edges & seams
- Undermount white rectangular sink
- Pre-drilled for 8" widespread faucet

INCLUDED

- Countertop
- Matching Backsplash
- Sink



THREE DIMENSIONAL COUNTERTOP VIEW





EDGE SIDE VIEW