

H060S




BASE CABINET DIMENSIONS

60" W x 21.5" D x 33.5" H

FEATURES

- Solid wood frame with engineered wood panels
- Dovetail drawers and joints
- Soft closing doors & drawers

HARDWARE FINISHES

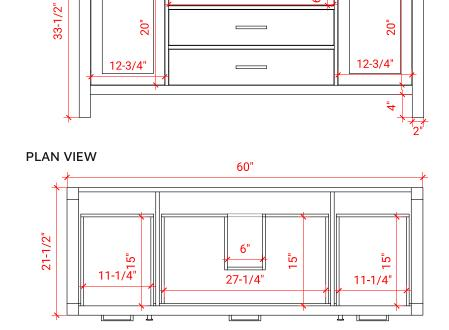


AVAILABLE COLORS



FRONT VIEW

12-3/4" 5

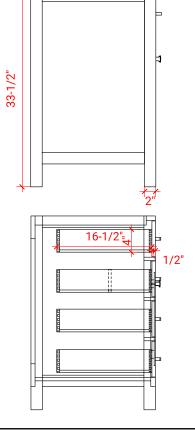


60"

28-3/4"

SIDE VIEW

21-1/2"



12-3/4" 6



OVERALL DIMENSIONS

60.25" W x 22"·D x 1.5" H

COUNTERTOP OPTIONS



Carrara White Quartz CQ-060S-REC-CT

FEATURES

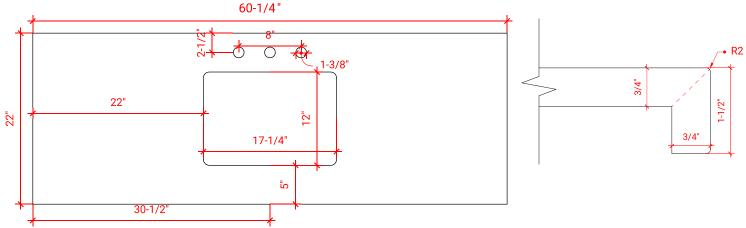
- Solid countertop with mitered edges & seams
- Undermount white rectangular sink
- Pre-drilled for 8" widespread faucet

INCLUDED

- Countertop
- Matching Backsplash
- Rectangle Sink

COUNTERTOP PLAN VIEW

EDGE SIDE VIEW



THREE DIMENSIONAL COUNTERTOP VIEW

