

Assembly instructions:

PARTS LIST

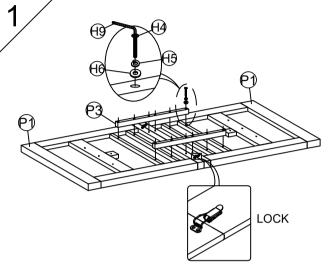
	•		
No.	DESCRIPTION	IMAGE	Q'TY
P1	TABLE TOP		2
P2	LEG FRAME		2
РЗ	TOPS SUPPORT BAR		2
P4	METAL STRECHER		2
P5	METAL CONECTOR	1010	1

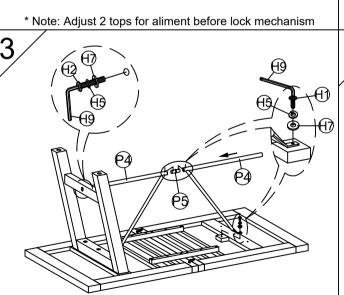
HARDWARE LIST

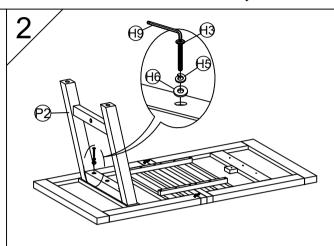
No.	DESCRIPTION	IMAGE	Q'TY
H1	BOLT (Ø1/4" x 20 MM)	9))))))	4
H2	BOLT (Ø1/4" x 40 MM)	9)))))))	2
Н3	BOLT (Ø5/16" x 50 MM)	9)3333333	6
H4	BOLT (Ø5/16" x 60 MM)		12
H5	SPRING WASHER (Ø5/16"x16)	9	24
H6	FLAT WASHER (Ø5/16"x16)	0	18
H7	FLAT WASHER (Ø1/4"x13)	0	6
Н8	WOOD PLUG	Ø	2
H9	ALLEN KEY (4x60mm)		1

NOTE: PO # is located underneath/ at the back side of each item. Please be prepared to provide this # should any claim be necessary.

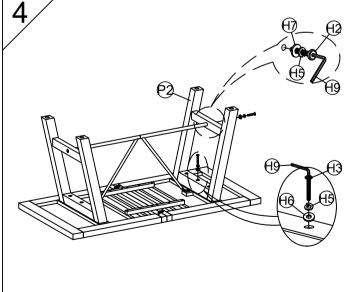
CAUTION: Item is heavy. Assembly should be performed by two people.







* Don't tighten bolts until final step





Assembly instructions:

