2017



HOUZZ KITCHEN
TRENDS STUDY — NEW
ZEALAND



Big Ideas



NEW KITCHEN, HEALTHY LIFESTYLE

Over a third of homeowners report leading a healthier lifestyle after a kitchen renovation, attributed to preparing more meals at home and ordering less takeaway.

LEADING WITH CONTEMPORARY AND WHITE

Contemporary and modern styles are the hallmark of the new kitchens (30% and 30% each). White cabinetry appears in a whopping half of updated kitchens (55%). More than half of new cabinetry is custom made (58%).

BIG BUDGETS

Almost a quarter of homeowners spent more than \$40K on their kitchen renovation. Nearly 40 percent spent between \$20K and \$40K.

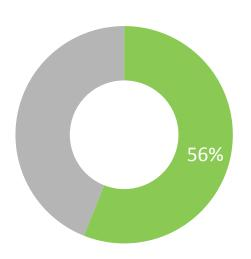
AN EVEN GREATER ROOM

Over half of kitchen renovators are increasing the room's size. Open concepts continue to be en vogue with 58% of new kitchens more open to other rooms and 36% more open to the outdoors.

What And Why We Are Updating Our Kitchens

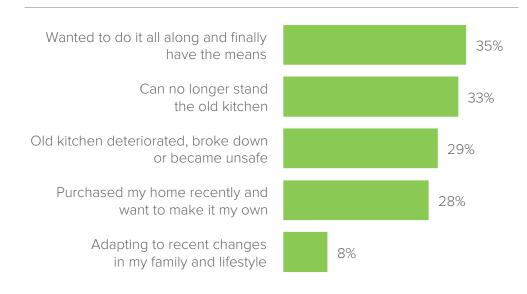
Charts below show frequency of increases in kitchen size and changes to kitchen floorplans, as well as frequency of events that triggered kitchen updates, as reported by homeowners who renovated their kitchens in the past 12 months, are currently renovating their kitchens or are planning to renovate their kitchens in the next 3 months.

KITCHEN SIZE INCREASE

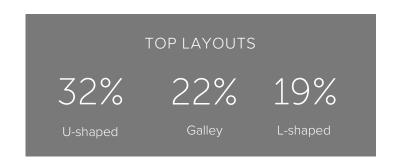


KITCHEN OPENNESS TO NEARBY SPACES

TOP EVENTS TRIGGERING KITCHEN UPDATE





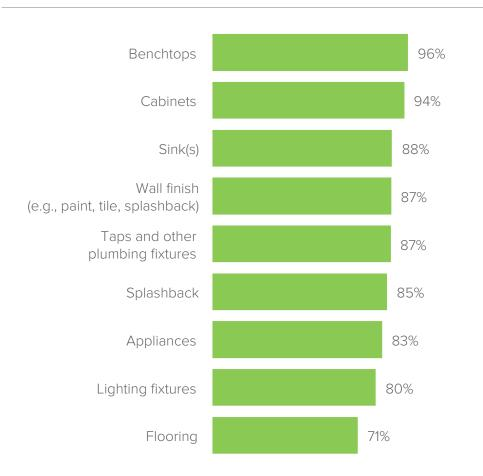


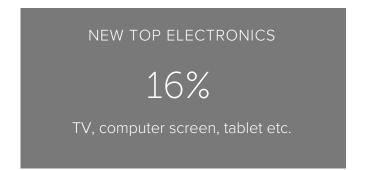


What Major Features We Install in Our Kitchens

Charts below show frequency of upgraded kitchen components and built-in features, as reported by homeowners who renovated their kitchen in the past 12 months, are currently renovating their kitchen or are planning to renovate their kitchen in the next 3 months.

TOP UPGRADED KITCHEN COMPONENTS



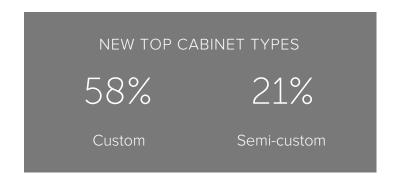






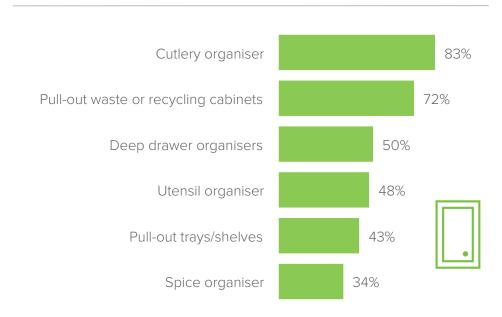
What Cabinetry We Install in Our Kitchens

Charts below show frequency of upgraded kitchen cabinets types and storage types, as reported by homeowners who renovated their kitchen in the past 12 months, are currently renovating their kitchen or are planning to renovate their kitchen in the next 3 months.





TOP STORAGE UPDATES



TOP UPGRADED CABINET COLORS

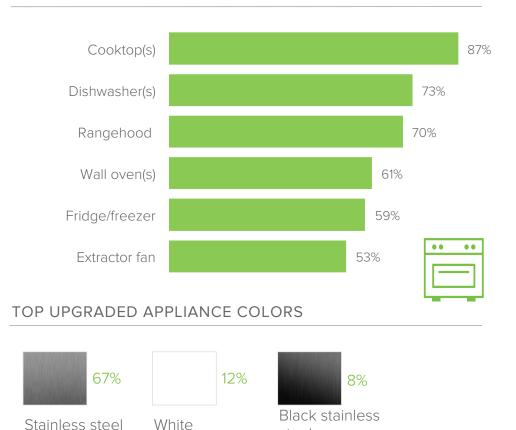




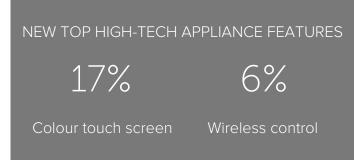
What Appliances We Value in Our Kitchens

Charts below show frequency of upgraded appliance types, as reported by homeowners who renovated their kitchen in the past 12 months, are currently renovating their kitchen or are planning to renovate their kitchen in the next 3 months.

TOP APPLIANCE UPGRADES



steel



TOP NEW COOKTOP/RANGE TYPES			
42%	Induction		
35%	Gas		
16%	Electric		
8%	Gas/electric combo		



What Materials We Choose in Our Kitchens

Charts below show frequency of upgraded countertop and flooring types, as reported by homeowners who renovated their kitchen in the past 12 months, are currently renovating their kitchen or are planning to renovate their kitchen in the next 3 months.

TOP KITCHEN BENCHTOP CHOICES

Among the 96% of homeowners who updated countertops

TOP MATERIALS



TOP PURCHASE MOTIVATIONS

73%	Look and feel
50%	Durability
44%	Easy to clean/sanitise

TOP COLORS



TOP KITCHEN FLOORING CHOICES

Among the 71% of homeowners who updated flooring

TOP MATERIALS



TOP PURCHASE MOTIVATIONS

81%	Look and feel
59%	Durability
42%	Easy to clean/sanitise

TOP COLORS





Who We Hire and How We Budget Our Kitchen Update

Charts below show frequency of professional hiring and renovation budgets, as reported by homeowners who renovated their kitchens in the past 12 months, are currently renovating their kitchens or are planning to renovate their kitchens in the next 3 months



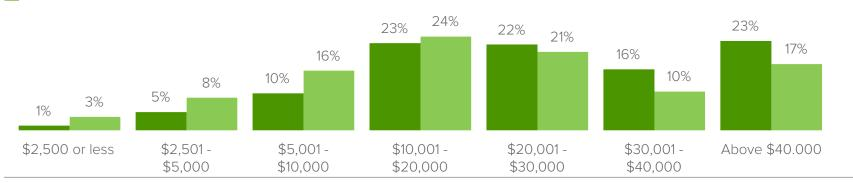




BUDGET VS. SPEND

Budgets for current/planned renovations

Spend on completed renovations



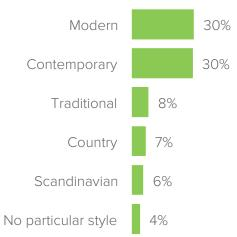


How We Are Styling and Lighting Our Kitchens

Charts below show frequency of updated kitchen styles and lighting types, as reported by homeowners who renovated their kitchens in the past 12 months, are currently renovating their kitchens or are planning to renovate their kitchens in the next 3 months.

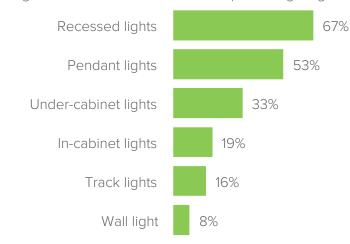
TOP KITCHEN STYLE CHOICES

Among the 85% of homeowners who updated style



TOP KITCHEN LIGHTING CHOICES







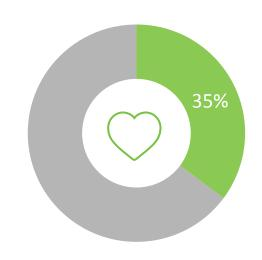




How Updated Kitchens Affect Our Lifestyles

Charts below show frequency of lifestyle changes after kitchen updates, as well as frequency of cooking meals at home, as reported by homeowners who renovated their kitchens in the past 12 months.

CHANGE TO A HEALTHIER LIFESTYLE

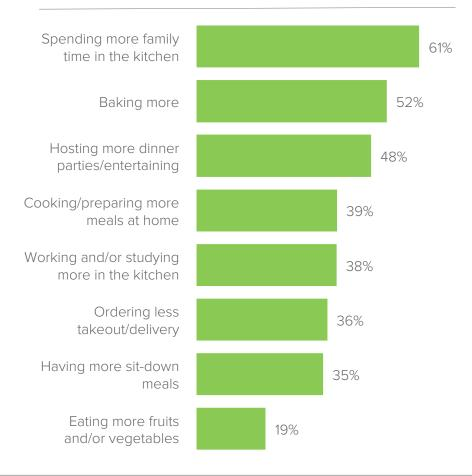


FREQUENCY OF COOKING MEALS AT HOME

92%5+ days a week6%3-4 days a week

2% <3 days a week

CHANGES IN LIFESTYLE





Methodology

The survey was sent to registered Houzz users in New Zealand, and fielded in November 2016. Homeowners who completed a kitchen renovation project in the past 12 months, are currently working on one, or plan to start one in the next three months shared their plans and progress in our online survey. N=407



Links to Resources on Houzz New Zealand

PHOTOS	FIND PROS	BROWSE PRODUCTS	ARTICLES
Kitchen	Architects	Kitchen & Dining	Kitchen Ideas
Kitchen/dining	Home Builders	Major Kitchen Appliances	Kitchen Styles
L-shape	Architectural Designers	Small Kitchen Appliances	Kitchen Features
U-shape	Interior Designers & Decorators	Kitchen storage & Organisation	Small Kitchens
Galley	Design & Construction	Kitchen Tools & Gadgets	
Single-wall	Kitchen Designers & Renovators	Kitchen & Table Linens	
Contemporary Kitchen	Bathroom Designers & Renovators	Kitchen Knives & Accessories	
Modern Kitchen	Joinery & Cabinet Makers	Tile	
Transitional Kitchen	Carpenters	Kitchen & Cabinet Lighting	

